

PUBLIC SAFETY PRODUCT CATALOG VIDEO SECURITY & ACCESS CONTROL SOLUTIONS

ᄊ **MOTOROLA** SOLUTIONS

avigilon

THE FIRST AND ONLY MISSION-CRITICAL ECOSYSTEM

Motorola Solutions has created the mission-critical ecosystem built for public safety. It shares knowledge across your entire operation to enable powerful collaboration, streamline workflows and drive performance. A single platform — where communications, software, video and services operate seamlessly together — to reveal the insights which drive meaningful change.



VIDEO SECURITY & ACCESS CONTROL

KNOW WHAT IS HAPPENING. ACT WITH CERTAINTY.

Our expansive portfolio of cameras, access control, infrastructure and management software is combined with powerful, AI-enabled analytics that take your video system from passive observer to active partner.

With high-definition cameras that continuously scan, analyze and learn from their environment, you get unprecedented visual detail combined with situational awareness to inform the best response. Investigations that once took hours or days, now take minutes with advanced search capabilities and integrations across the ecosystem that enable effortless sharing and collaboration.

At Motorola Solutions, we create a safe world.

--- 0 --- 0

PUBLIC SAFETY

LAW ENFORCEMENT SOLUTIONS



BODY-WORN CAMERAS

VB400 Cameras	7
Accessories	8
Camera Docks	9
RFID Reader & Accessories	10
DockController	11

VIDEO & CAMERA 12 **MANAGEMENT SOFTWARE =⊡**

For VB400 Body-Worn Cameras		
VideoManager Software	13	
R ACCESS CONTROL	14	
ACM Software	15	
Access Control Manager (ACM) System		
Hardware & Integrations 1		

COMMUNITY VIDEO SECURITY

FIXED CAMERAS

Ô

19

- -

6

H5 Pro Cameras	20
H5A Cameras	21
H5A Explosion-Protected Cameras	23
H5A Fisheye Cameras	24
H5A Corner Cameras	25
H5A Dual Head Cameras	26
H5A-PTZ Cameras	27
H5A Rugged PTZ	28
H5SL Cameras	29
H5M Cameras	30
H4 Mini Dome Cameras	31
H4 Multisensor Cameras	32
H4 IR PTZ Cameras	33
H4 Thermal Cameras	34
H4 Elevated Temperature Detection (ETD) Solution	35
H4ES Cameras	36
H4 Video Intercom	37
FIPS Cryptography Support	38
Fixed Camera Accessories	39

VIDEO INFRASTRUCTURE -- 0 0

Network Video Recorders (NVRs) & Workstations 43 NVR4X Premium FIPS Series 44 AI NVRs 45 HD Video Appliances 45 **ES** Appliance 46 ACC ES Rugged Appliance 47 Avigilon Video Archive 47 **Remote Monitoring Workstations** 48 Avigilon AI Appliance 49 IP Horn Speaker 50

((++)) **ENTERPRISE-GRADE** 51 **PRIVATE BROADBAND**


Nitro	52
Intra VIDEO MANAGEMENT → SOFTWARE	53
For Fixed Video	
Avigilon Control Center (ACC) Software	54
Avigilon Cloud Services (ACS) Platform	56

42

CAPTURE EVERY INCIDENT. RECORD EVERY ENCOUNTER.

SOLUTIONS FOR LAW ENFORCEMENT

Video is a vital technology for public safety agencies around the world. Whether you use it to maintain security, identify suspects, gather evidence or initiate a response, having eyes on the scene is an important advantage to your team. Motorola Solutions maintains a comprehensive portfolio of video solutions, including the storage, management and analytics applications you'll need to fully utilize your new streams of intelligence. From body-worn cameras to fixed infrastructure. From thermal cameras to access control, we have the solutions that can help you keep your community safer.





BODY-WORN CAMERAS

For modern public safety professionals, body-worn cameras have become almost as important as two-way radios. To improve accountability, discourage frivolous lawsuits and maintain the trust of the community, it's critical that your officers capture video records of their interactions with citizens. The VB400 is a high-performance ruggedized camera, available worldwide outside of North America, that offers multiple options for connection and customization.

VB400 CAMERAS

AVAILABLE FOR PUBLIC SAFETY USE GLOBALLY OUTSIDE OF NORTH AMERICA

Offers public safety professionals a ruggedized, feature-rich recording device designed for those on the front line. Both WiFi- and Bluetooth-enabled, the VB400 is optimized to perform when it matters most.

SPECIFICATIONS

ALIG

Alligator Clip

MODEL	NAME		VB400	
PART N	IUMBER		VB-400-64- F -N	
		Dimensions (H x W x D)	2.7 x 3.5 x 1.04 in (68 x 89 x 26.6 mm)	
Features		Weight	5.7 oz (162 g), plus mounting	
reatures	i	Charging	Up to eight hours from fully flat battery	
		Bluetooth	BT 2.1 + EDR, BLE 4.2	
		Recording Storage	64 GB	
		Recording Time	Up to 12 hours	
Video		Battery On Standby	iby 48 hours	
VIUEU		Battery Type	Lithium-Polymer	
		Horizontal Field of View	120 degrees	
		Peer-Assisted Recording	Within 32.8 ft (10 m) of another device	
		WiFi Specification	802.11 a/b/g/n (2.4 GHz & 5 GHz)	
WiFi		WiFi Security	WPA2-PSK	
		WiFi Streaming	640 x 360, 25 or 30 fps	
FIVINO				
FIXING	AND MOUNT OPTIONS 🕞			
OR	Quick Release Fixing	Suitable for attaching to the quick release fixing options		
KF	Klick Fast Harness	Suitable for directly attaching to the klick fast fixing options		
VF	Close-Fit Mount	Suitable for attaching to the close fit mount options		

KEY FEATURES Assignment Assignment Internal GPS Receiver Bluetooth 12 Records for Up
to 12 Hours

SECURITY & CERTIFICATION

Comes with a factory fitted alligator clip

Storage Media	Internal solid state
Access	Sealed unit, no user access to storage media or battery
EMC Certification	Yes
FCC Certification	Yes
CE Certification	Yes
Environmental Certification	IP67 weather rating

Part number varies based on fixing or mount options ().



VB400 CAMERA ACCESSORIES AVAILABLE FOR PUBLIC SAFETY USE GLOBALLY OUTSIDE OF NORTH AMERICA

There are a variety of accessories to ensure your body-worn camera can be fixed securely to any uniform or clothing.









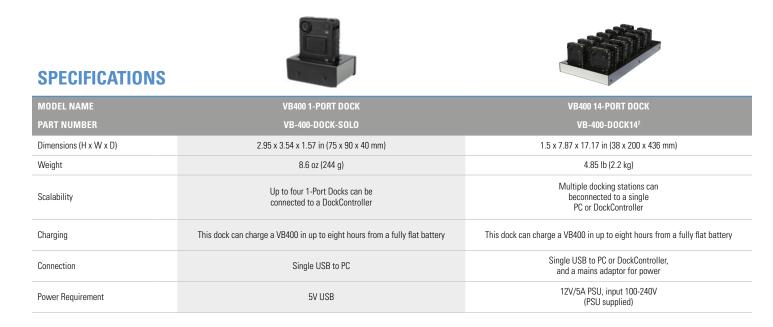
COMPATIBILITY

MODEL NAME	VB-400 WITH QUICK RELEASE BACK	VB-400 WITH KLICK FAST BACK	VB-400 WITH CLOSE FIT BACK	VB-400 WITH ALLIGATOR CLIP	
PART NUMBER	VB-440-64-QR-N	VB-440-64-KF-N	VB-440-64-VF-N	VB-440-64-ALIG-N	
Custom VB400 Front-button Sticker (Design) (VB-400-ID-CUS-ART)		Compatible			
Custom VB400 Front-button Sticker (Print) (VB-400-ID-CUS-100 or 250/1000/5000)		Com	patible		
Klick Fast Quick Release Stud (VB-400-QR-KFSTUD)	Compatible				
Klick Fast Quick Release Tilt Mount (VB-400-QR-KFTILT)	Compatible				
Klick Fast Quick Release Wide Tilt Mount (VB-400-QR-KFTILT2)	Compatible				
Quick Release Sports Camera Pillar (VB-400-QR-SPORT)	Compatible				
Klick Fast 3-Point Chest Harness (KF-HARN3)1	Comp	atible			
Klick Fast 4-Point Chest Harness (KF-HARN4)1		atible			
Klick Fast Shoulder Harness (KF-HARN5) ¹	Comp	atible			
Klick Fast Uniform Screw-on Dock (KF-SCREW) ²	Comp	atible			
Klick Fast Radio Loop Dock (KF-LOOP) ²		atible			
Klick Fast Dock Clamp (KF-DOCKCLAMP) ²		atible			
Klick Fast Dock Epaulette (KF-DOCKEP) ²		atible			
Klick Fast Magnetic Mounting Set (w/o magnet) (KF-MAGMOUNT) ²	Comp	atible			
Klick Fast Dock for MOLLE Vests (KF-MOLLEVEST) ²	Comp	atible			
Close-Fit Magnetic Mount (VB-400-VF-MAG)			Compatible		
Close-Fit Double MOLLE Mount (VB-400-VF-MOL2)			Compatible		

¹ Klick Fast Harnesses are compatible with the VB-440-64-QR-N when used in conjunction with Klick Fast Quick Release Fixings. Also available for the VB-440-64-KF-N camera. ² Available for the VB-440-64-QR-N when used in conjunction with Klick Fast Quick Release Fixings.

VB400 CAMERA DOCKS AVAILABLE FOR PUBLIC SAFETY USE GLOBALLY OUTSIDE OF NORTH AMERICA

For downloading of video and rapid charging of body-worn cameras.



LEARN MORE



² Part number varies based on power outlets: VB-400-DOCK14/US, VB-400-DOCK14/UK, VB-400-DOCK14/EU, VB-400-DOCK14/ROW.

RFID READER & ACCESSORIES AVAILABLE FOR PUBLIC SAFETY USE GLOBALLY OUTSIDE OF NORTH AMERICA

Connect an RFID reader to a DockController device to make body-worn camera allocation quicker and easier, using your organization's existing ID or access cards.

SPECIFICATIONS

MODEL NAME		RFID READER	
PART NUMBER RF-220			
	Typical Usage	Attached to a DC-200 via USB connection	
General Information	Management Software	VideoManager	
	Warranty	1 year return to manufacturer warranty	
	Snap-in Holder	The Snap-in Holder is used to fix the RF-220 to a flat surface	
Size & Weight	Dimensions (H x W x D)	3.5 x 2.2 x 0.7 in (88 x 56 x 18 mm)	
Size & Weight	Weight	4.1 oz (115 g)	
	Frequency	Low Frequency: 134.2 kHz, High Frequency: 13.56 MHz	
	Read / Write Distance	4 in (100 mm) for both Low Frequency and High Frequency	
Technical Specifications	Supported Compatible Card Standards	Including but not limited to: ISO1443A (e.g. MIFARE Classic) ISO14443B (e.g. HID iCLASS) ISO15693 (e.g. HID iCLASS SE) Access Control Manager (ACM) door access cards	

KEY FEATURES

Secure & Efficient Camera Allocation

No Log

Association

Between Camera & User

LEARN MORE



 \leq

RFID READER ACCESSORIES

ТҮРЕ	PART NUMBER
RFID Sticker-Style Tag (x10)	RF-STICKER-10
RFID-Card (x10)	RF-CARD-10

RFID Readers and accessories are compatible with VT100 & VB400 body-worn cameras

DOCKCONTROLLER

AVAILABLE FOR PUBLIC SAFETY USE GLOBALLY OUTSIDE OF NORTH AMERICA

Simultaneously manage up to 84 body-worn cameras while also assigning them to operators using VideoManager software

SPECIFICATIONS



-- 0

MODEL NAME		DOCKCONTROLLER
PART NUMBER		DC-200/ B
	Typical Usage	Connected to VideoManager over Ethernet, with multiple docks attached via USB
General Information	Management Software	VideoManager
	Warranty	1 year return to manufacturer warranty
Size & Weight	Dimensions (H x W x D)	6.1 x 5.3 x 1.5 in (154 x 136 x 37 mm)
Size & Weight	Weight	23.3 oz (660 g)
Scalability	Body-Worn Camera Support	Connect up to 84 body-worn cameras to one DC-200. Ideal for use with 14-port docks. Can also be used with up to 4 individual 1-port docks.
	Unlimited VideoManager Connectiity	There is no limit on the number of DC-200s that can be connected to an instance of VideoManager
	Operating Temperature	32 to 104 °F (0 to 40 °C)
	Storage Temperature	-67 to +158 °F (-55 to +70 °C)
Technical Specifications	Input Voltage (to supplied external power supply)	100 - 240V, 47 - 63Hz
	Maximum Power Consumption	20W
	High-Speed Footage Downloads	Gigabit Ethernet Port (1000/100/10 mbps) for rapid footage download and body-worn camera assignment
	RFID-Compatible	Attach an RFID reader to one of the DC-200's USB ports to enable quick body-worn camera assignment
Connectivity	Bandwidth Restrictions	Apply bandwidth rules to individual DC-200s to control how much footage is uploaded to VideoManager, and when
	High-Priority Configuration	Prioritize certain DC-200s to ensure that their footage is downloaded to VideoManager first
	Slow Connection Configuration	DC-200s with this setting enabled will continuously try to offload footage to VideoManager, ignoring the bandwidth limit
	Shared Bandwidth Groups	Add multiple DC-200s to one bandwidth group to ensure that the bandwidth limit is shared equally between them

KEY FEATURES



Connect up to 84 Body-Worn Cameras

 $\left[= \mathcal{A} \right]$ Supports RFID Touch-Assign

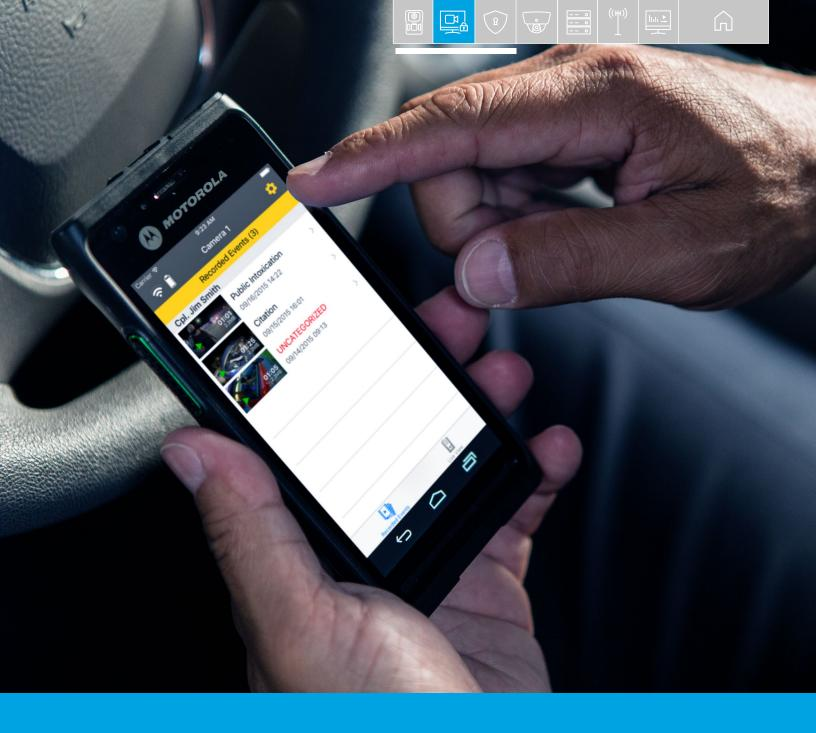
LEARN MORE



REGIONAL COMPATIBILITY

US	United States
ŒK	United Kingdom
ED	Europe
AUS	Australia
ROW	Rest of World

Part number varies based on regional compatibility ().



VIDEO & CAMERA MANAGEMENT SOFTWARE

To keep your fleet of body-worn and in-car cameras operating at peak efficiency, you'll need a system management platform. You'll need to be able to assign ownership, change settings, update firmware and manage permissions on your devices before you can send them out to capture video. And capturing video is just the start. Once you have that footage, you'll need to upload it, store it, categorize it, redact it, share it and archive it. That's why you need powerful software behind your cameras.

VIDEOMANAGER SOFTWARE

SUPPORTS VB400 BODY-WORN CAMERAS

Browser-based system for management of users and devices as well as the managing, storing and sharing of digital evidence.



SPECIFICATIONS

	Granular Permissions	Users can only access the parts of the VideoManager interface which are relevant to their workflow.
Workflow Control	Granular Sharing	Incidents and videos can be automatically or manually shared between users and groups on VideoManager. Instances can be shared with workers who are not on VideoManager, using time-sensitive links or exports.
	Permissions Overview	Administrators can see permissions associated with a user, and how they got those permissions.
	Priviledge Escalation	Authorized users can temporarily elevate their priviledges for a limited time, in order to perform certain actions on VideoManager.
	Deletion Policies	Configure how long footage is kept on VideoManager before it is deleted.
	Automatic DockController Firmware Upgrades	Ensure your suite of DockControllers always have the latest firmware, eliminating manual upgrades. Configure a specific timeframe for DockController firmware upgrades, to minimize workflow disruption.
	Comprehensive Audit Trail	A comprehensive audit log of every action performed in the system is created. Users can create and download audit logs to view these actions if necessary.
Security	Access Control Keys	Without a device's access control key, undownloaded footage on a device is inaccessible.
	File Space Encryption	Footage, report and export filespaces are automatically encrypted for extra security.
	Bulk Edit	Large numbers of events can be instantaneously deleted or added to incident collections. Large numbers of body-worn cameras can be assigned or upgraded in parallel.
Qualability.	User Groups	Put multiple users in a group for sharing and management purposes. Groups can be supervised by individual users, or other groups.
Scalability	Reports Creation	Download reports detailing various aspects of VideoManager acitivity e.g. when devices were docked and undocked.
	Live Statistics	View real-time statistics with information about how VideoManager is being used.
Technical	Compatible Server Platforms	Windows Server 2016 Essentials, Standard and Datacenter, Windows Server 2012 R2 Essentials, Standard and Datacenter, Windows Server 2012 Essentials, Standard and Datacenter, Windows 10 Pro and Enterprise and Windows 8.1 Pro and Enterprise
Specifications	Compatible Client Browsers	Microsoft Internet Explorer 11 (Windows 7/8.1/10), Microsoft Edge 14+ (Windows 10), Firefox 47+ (Windows 10), Chrome 48+ (Windows 7/8.1/10, MAC OS X v10.10)

CONNECTIVITY FEATURES

- Integrates with ACC video management software (via ONStream technology)
- Can be enabled as a central VideoManager, to which other instances of VideoManager ("sites") can be connected
- Connect VideoManager to CommandCentral Vault, for footage storage and correlation with other CommandCentral Suite applications¹
- Group footage and other important media in an incident for ease of view


EVIDENCE PREPARATION FEATURES

- Put multiple incidents in an incident collection for sharing and management purposes
- Redact footage and images using effects like bluring, pixelation and highlighting. Audio, text and zoom redactions are also available
- Non-video media (PDFs, MP4s, JPGs), and videos which were not recorded using VT100 or VB400 can be imported to VideoManager and added to incidents

LEARN MORE



*Requires CommandCentral Vault subscription.





The Motorola Solutions Access Control Manager (ACM) system is a physical access control system for largedeployment installations, designed to help you focus on securing your people, property and assets — even those that span across a large perimeter — while giving you the flexibility to respond to alerts wherever you are. It seamlessly integrates with ACC software to provide you with a powerful and unified security solution that helps you proactively monitor and secure your sites.

ACM 6 SOFTWARE

Access Control Manager (ACM) is a physical access control system for enterprise-class installations, designed to protect people, property and assets with advanced alarm and identity management providing superior control of access to facilities. This 100% browser-based solution offers the flexibility to respond to alerts from anywhere. ACC unification offers a powerful end-to-end security solution to monitor and secure sites.



DETAILS

Integrated Badging	
integrated badging	Ability to design and print badges from within the ACM Browser.
Collaborations	Collaboration provides the ability to exchange data between the access control appliance application and a large number of other database types (e.g., LDAP, SQL Server, Oracle RDBMS, CSV imports, Generic XML, REST API Tools).
Identity Correlation Report	Contact tracing tool to help verify identities that may be at risk by having close contact with infected individuals.
Event Correlation & Alarm Monitoring	Alarm management workflow, with visual representations of alarms using color-based priority indicators, audible alerts, the ability to view live and recorded video, append notes, receive instructions, acknowledge and clear alarms.
Integrated Video & Mapping Interface	Automated alarms generated by ACM can be viewed on a map and linked to the associated live or recorded video stream from ACC software.
Email Notifications	Receive automatic email notifications of access control events.
Identity Mustering	This interactive tracker can pinpoint missing personnel quickly with a real-time visual display of where people are at all times based on their badging activity.
Controllers & Sub-Panels	Protect and future-proof your access control investment by using open-field hardware from leading manufacturers.
Intrusion Detection	Integration to intrusion detection systems to automate the management and control within the ACM system.
Wireless Locks	Integration with leading third-party wireless lock vendors.
Biometric Readers	Integration to biometric fingerprint reader technology.
pivCLASS	Integration with HID® pivCLASS® technology when implemented in an HSPD-12 environment requiring FIPS 201-2 evaluation program approval.
Video Security	Unification with ACC software and integration with other third-party video management software to better inform responses with video context.
Turnkey Operation	Easy installation experience with server appliances that are ready to go the moment you plug them in.
Templates	Wide selection of easy-to-use templates for doors and wiring for faster configuration.
Customized Reporting	Pre-defined, ready-made reports that can be customized to display important access control data.
Peer-to-Peer Replication	Patented technology that allows for replication of identity data on multiple appliances across many sites. This embedded technology requires no additional software or hardware and simplifies identity management, promotes consistency of identity data and reduces data entry efforts.
Scalable Deployment Model	ACM appliances allow you to start with what you need on individual appliances, then expand by adding doors and replicating to additional appliances as your organization grows.
Mobile App	ACM Expedite provides quick and easy access to pre-configured global actions, allowing operators on-the-go to swiftly perform daily operations such as unlocking a door, and responding to critical events such as a sitewide lockdown – all from their mobile device.
	Identity Correlation Report Event Correlation & Alarm Monitoring Integrated Video & Mapping Interface Email Notifications Identity Mustering Identity Mustering Controllers & Sub-Panels Intrusion Detection Wireless Locks Biometric Readers pivCLASS Video Security Turnkey Operation Templates Customized Reporting Peer-to-Peer Replication Scalable Deployment Model

8

KEY FEATURES

The Avigilon Access Control Manager (ACM) system is designed to keep your focus on securing people, property and assets, and maximize your time by helping you respond immediately to alerts wherever you are. The ACM[™] system is 100% browser-based, requiring no software installation. Deploying hardened linux-based appliances, we use openfield hardware to leverage a breadth of standardized products from trusted manufacturers for different solutions to uniquely fit customer needs. It also supports third party integrations through our RESTful API. The ACM system leverages an open architecture, integrates identity management and video surveillance such as ACC video management software and achieves a high level of scalability with a low cost of ownership. It delivers a ready-to-deploy solution that provides the performance you expect from an enterprise-class solution.

LEARN MORE





ACM[™] 6 SYSTEM

Designed to help you focus on securing your people, property and assets, while giving you the flexibility to respond to alerts wherever you are.

SPECIFICATIONS	erana a			PARTNER READY VARIES			
EDITION	PROFESSIONAL	ENTERPRISE	ENTERPRISE PLUS	VIRTUAL			
PART NUMBER	AC-APP- <mark>B</mark> R-PRO-6	AC-APP- ^R R-ENT2-6	AC-APP- ^B R-ENT-PLUS-6	AC-APP- ^R R-VM-6-P			
Appliance Type	Small form factor, desktop	1U rack mo	punt chassis	VMware vSphere® ESX(i) 6.5+1 or Microsoft Hyper-V			
Max. Number of Doors	16–32	16–400	16-2048	16–2048			
Max. Simultaneous Operators	10	20 50					
Max. Identities	75,000	500,	000				
Max. Stored Transactions	75,000,000		150,000,000				
Storage	500 GB (7.2K RPM SATA)	1 TB (7.2K RPM SATA 6 Gbps)	1.3 TB (4 x 480 GB SSD RAID5)	1 TB SSD ¹			
Processor	3.7 GHz Intel® Pentium® 5400 (4 MB cache, 2C/4T, 65 W)	Intel Xeon E-2124 3.3GHz, 8M cache, 4C/4T, turbo (71W)	3.8 GHz Intel Xeon E3-1270 v6 (8 MB cache, 4C/8T, Turbo, 72 W)	3.8 GHz Intel Xeon E3-1270 v6 (8 MB cache, 4C/8T)			
Memory	4 GB (1 x 4 GB) (2.6 GHz DDR4 Non-ECC)	8GB 2666MT/s DDR4 ECC UDIMM	32 GB (2 x 16 GB) (2400 MT/s DDR4 UDIMMs)	32 GB ¹			
Network Interface	1 Gigabit Ethernet Intel	1 Gigabit Ethern	et Broadcom 5720	1 Gigabit Ethernet ¹			
Replication & Hot Standby Auto Failover	No		Yes				
RAID & Hot-Swap Components		No	Yes	Yes1			
LICENSE OPTIONS							
Max. Number of Doors Supported per License 🚯	(16) doors 😢 doors	(16) doors (32) doors (64) doors (128) doors (256) doors (401) doors	16 doors 256 doors 512 doors 1024 doors 2048 doors	16 doors 32 doors 64 doors 128 doors 256 doors 512 doors			

STANDARD FEATURES

- Quick online license management
- Email notification
- Event monitoring and schedules
- Identity search, import/export and management
- Panel and door status
- Preconfigured and custom reports
- Firmware updates
- OSDP In/Out door support
- Backup and restore

- PoE compatible Mercury hardware
- Migration from ACM Embedded
 Controller
- Mercury and HID hardware interoperability
- Software integrations (video, intrusion, wireless locks and visitor management)
- Biometric integrations
- Support for Mercury Security large encoded card formats

- Graphic maps and muster dashboard
- Photo import/export
- Alarm management and acknowledgment

1024 doors 2048 doors

- Badging
- Multi-language
- System configuration templates for doors, wiring, input, output and doors, to enable quick Batch Add setup
- Mercury Security panel certificates for added security
- GSA approved products list

LEARN MORE



¹ System recommendations.

HARDWARE & INTEGRATIONS



CONTROLLERS & SUB-PANELS

With hardware options for small to enterprise level systems, deploying and managing your ACM system has never been more intuitive and flexible as it is today.



8

INTRUSION PANELS

Centrally monitor and control Bosch intrusion panels and access events from the ACM system for visual verification of alerts and faster responses. Operators can arm and disarm panels by area, set-up and assign passcode groups to identities, configure the system to send access events to the central monitoring service and more.



READERS & CREDENTIALS

The ACM system offers trusted and secure door readers and multipurpose credential cards to keep security at the forefront of your facility.



WIRELESS LOCK INTEGRATIONS

The ACM system seamlessly integrates with third-party wireless locks for you to combine all of the components of an access controlled door into a simplified all-in-one system that saves time and costs.



BUNDLED KITS

The ACM Bundled Kits come with everything needed to connect up to 16 doors of access.



FEDERAL GOVERNMENT SOLUTIONS

The ACM system is FIPS 201-2 compliant and is a certified solution on the GSA Approved Product List (APL), meeting the Personal Identity Verification (PIV) requirements mandated for U.S. federal employees and contractors. Customers can conveniently and reliably purchase all components of this fully compliant, GSA-approved FICAM solution directly from Motorola Solutions.

LEARN MORE







BIOMETRIC SOLUTIONS

The integration of ACM with ViRDI's biometric fingerprint reader technology provides further safeguards to high security environments with an extra form of identification.

VISITOR MANAGEMENT

ACM integrates with HID Global's EasyLobby Secure Visitor Management software, which allows organizations to automate the entire process of registering a visitor, printing a badge and capturing detailed information in seconds by simply scanning an ID.

POWER SUPPLIES

High-efficiency, cost-effective power supplies from LifeSafety Power and Elmdene provide all the power needed for up to 16 doors.

ACM VERIFY VIRTUAL STATIONS

ACM Verify allows any browser-enabled smart device to act as a virtual station. It works by recording and confirming an individual's identity using a PIN code, enabling you to extend the capability of your access system to locations where physical access doors are not feasible.







SMART VIDEO SOLUTIONS ENABLE A FASTER RESPONSE

SOLUTIONS FOR COMMUNITY VIDEO SECURITY

The right technology is critical to law enforcement's success in safeguarding business investments within the community and protecting citizens.

Law enforcement agencies across local, state and county levels need to do more with less in order to effectively secure densely populated areas that often span across a large perimeter. With so much at stake, the ability to monitor potential threats in real time and leverage the power of intelligent forensic video tools could make all the difference in preventing crime and protecting citizens within their community.





FIXED CAMERAS

Motorola Solutions offers a complete video security solution with cutting-edge camera and sensor technologies that are embedded with features like smart analytics, to focus your attention on the important details that help you solve crimes. From traffic enforcement and city surveillance to crime prevention and community protection, assistive AI on board intelligent cameras can help improve response times in the moments that matter most. Infrared (IR) and LightCatcher[™] technology help you see more in dark environments, while a 360-degree view for broad coverage with fewer cameras can help to maximize scene coverage for better situational awareness.

H5 PRO CAMERAS

The new Avigilon H5 Pro Camera Line captures the best-in-class image details over vast areas, providing maximum coverage options through our most powerful and innovative ultra high definition cameras yet.

SPECIFICATIONS			oricion t			
MODEL NAME	8 MP (4K ULTRA HD) H5 PRO	16 MP H5 PRO	26 MP H5 PRO	40 MP H5 PRO	61 MP H5 PRO	
PART NUMBER	8C-H5PRO-B	16C-H5PRO-B	26C-H5PRO-B	40C-H5PRO-B	61C-H5PRO-B	
Resolution	8 MP (4K)	16 MP (5K)	26 MP (6K)	40 MP (8K)	61 MP (10K)	
Image Sensor (progressive scan CMOS)	2	27.2 mm (Type 1.8)				
Max. Dynamic Range			WDR Off: 70 dB WDR On: 120 dB			
Max. Image Rate (50 Hz / 60 Hz)	WDR Off: 25 fps / WDR On: 16.7 fps /		16:9: 16.7 fps / 17.1 fps 3:2: 14.3 fps / 15 fps	WDR Off: 10 fps WDR On: 8.3 fps / 8.6 fps	3:2: 7 fps 16:9: 8.3 fps / 8.6 fps	
Max. IR Illumination Distance			_			
Environmental		IP66 rating for water	r resistance with optional app	propriate housing		
Lens		Dependent on selecte	d lens capability – see page	38 for lens options		

OPTIONAL LICENSES & ACCESSORIES

	FIPS LEVEL
PART NUMBER	CAM-FIPS
Camera license to enable FIPS Level 1 cryptographic mode on H5A camera	FIPS Level 1 Encryption

KEY FEATURES

Next-Generation Video Analytics¹ 8



Avigilon Appearance Search Technology¹



-

Cryptography Available²

Range






FIPS-Compliant

Extended Temperature



Audio Recording Capabilities³

LEARN MORE



Facial Recognition Technology¹ Compliant with ONVIF Profile G

Detection¹





No Face Mask Detection & Occupancy Counting¹

 \sim

AUDIO, POWER & STORAGE

ė

-

Audio Compression Method	Opus, G.711 PCM 8 kHz
Audio Input/Output	Line level I/O, A/V mini-jack (3.5mm)
External I/O Terminals	Alarm in, alarm out
External Power Source	VDC: 12 V ± 10%, 18 W; VAC: 24 V ± 10%, 21 VA
PoE Power Source	IEEE802.3at Class 4 compliant
Onboard Storage	2xmicroSD/microSDHC/microSDXC slot – video speed class required. Class V10 or better recommended.

¹ Not available on H5 Pro 61 MP models. ² Additional license required.

³ Optional.

H5A CAMERAS

Features next-generation video analytics to provide a smarter and more powerful video security solution from the moment you set it up.

SPECIFICATIONS			GILON							avigiLon	j				avisiLon	Ň	
MODEL NAME	L NAME H5A DOME (INDOOR SURFACE)			H5/	H5A DOME (IN-CEILING)			H5A DOME (OUTDOOR SURFACE)					H5A DOME (PENDANT)				
PART NUMBER	MBER B .0C-H5A-D L			B .0C-H5A-DC			B .0C-H5A-D0				R.OC-H5A-DPL						
WITH OPTIONAL IR ILLUMINATORS		B .0C-H	5A-D L -IR	0	B.0C-H5A-DC -IR B.0C-H5A-DO -IR			B.OC-H5A-DPL-IR									
Resolution (MP) 🚯	0	4	6 8	2	4	6	8	2	4	6	6	8	0	4	6	6	8
Max. Dynamic Range (dB)	132	126	120	132	126	120)	132	126	126	1	20	132	126	126	12	20
Max. IR Illumination Distance (at 0 lux)	35 m	(115 ft)	30 m (98 ft)	35 m	115 ft)	30 m (9	18 ft)	35 m (115 ft)	-	30 m	(98 ft)	35 m	(115 ft)	_	30 m	(98 ft)
Image Sensor (progressive scan CMOS)	1/:	2.8"	1/1.8"	1/2	2.8"	1/1.	8"		1/2.8"		1/	1.8"		1/2.8"		1/1	1.8"
Environmental			-	-						IP66	/ IP67 we	eather rat	ing, IK10	impact ra	ting		
Onboard Storage			microS	SD / micro	SDHC / m	icroSDXC :	slot – via	deo speec	l class ree	quired. Cla	ass V10 d	or better r	ecommen	ded.			

LEI	LENS OPTIONS 🕽														
	3.3-9 mm	Angle of View		34° – 99°	34° – 92°	-	34° – 99°	34° – 92°	-	34° – 99°	34° - 92°	-	34° – 99°	34° – 92°	-
0	F1.3, P-Iris	Minimum Illumination	Color	0.027	0.03	-	0.027	0.03		0.027	0.03		0.027	0.03	
		(lux)	Mono	0.014	0.015	-	0.014	0.015	-	0.014	0.015	_	0.014 0.015		-
	4.9-8 mm	Angle of View		-	_	52° – 92°	-	_	52° - 92°		_	$52^{\circ} - 92^{\circ}$		-	52° – 92°
0	F1.8,	.8, Minimum	Color			0.055			0.055		_	0.055		_	0.055
	P-Iris	(lux)	Mono		_	0.028	-		0.028		_	0.028		_	0.028
	9-22mm	Angle of View		14° -	– 31°	-	14° -	- 31°	_		14° – 31°	-		14° – 31°	_
2	F1.6,	Minimum Illumination	Color	0.052	0.058	-	0.052	0.058	_	0.052	0.058	-	0.052	0.058	-
	P-Iris	(lux)	Mono	0.026	0.029	-	0.026	0.029	-	0.026	0.029	-	0.026	0.029	-



AUDIO & POWER

\ virit

Audio Compression Method	Opus, G.711 PCM 8 kHz
Audio Input/Output	Line level input/output
External I/O Terminals	Alarm in, alarm out
External Power Source	VDC: 12V, VAC: 24V
PoE Power Source	IEEE802.3af Class3 compliant

¹ Additional license required — see page 38.

Part number varies based on camera resolution $^{(0)}$ and lens option number $^{(0)}$. ONVIF is a trademark of ONVIF, Inc.

H5A CAMERAS

Features next-generation video analytics to provide a smarter and more powerful video security solution from the moment you set it up.

SPECIFICATIONS		aviciron	0				answan	0	
MODEL NAME		H5A I	BOX				H5A BULLE	Т	
PART NUMBER		R .0C-H!	5A-B L						
WITH OPTIONAL IR ILLUMINATORS		- B .0C-H5A-BO					L-IR		
Resolution (MP) 🚯	2	4	6	8	0	4	6	6	8
Image Sensor (progressive scan CMOS)	1/2	8"	1/1	1.8"		1/2.8"		1/	/1.8"
Max. Dynamic Range	132 dB	126 dB	120) dB	132 dB	126	dB	120 dB	
Max. IR Illumination Distance (at 0 lux)		-				90 m (295 ft)1		50 m	(164 ft)
Environmental		-				IP66 / IP67 we	eather rating, II	(10 impact rating	
Onboard Storage			SD card slot	– video speed cl	ass required. Clas	s V10 or better re	ecommended.		

LE	NS OPTIONS ³ 📘	(REMOTE ZOOM AND FOCUS)						
	3.3-9 mm	Angle of View	$34^\circ - 99^\circ$	$34^\circ - 92^\circ$	-	$34^\circ - 99^\circ$	34° - 92°	-
2	5.3-9 mm F1.3, P-Iris	Minimum Illumination (color / monochrome)	0.027 lux / 0.014 lux	0.03 lux / 0.015 lux	-	0.027 lux / 0 lux²	0.03 lux / 0 lux ²	_
	4.9-8 mm	Angle of View	-	-	52° - 92°		-	52° - 92°
2	4.9-0 mm F1.8, P-Iris	Minimum Illumination (color / monochrome)	-		0.055 lux / 0.028 lux		-	0.055 lux / 0 lux²
	9-22 mm	Angle of View	-	14° - 31°	-		14° - 31°	-
3	9-22 mm F1.6, P-Iris	Minimum Illumination (color / monochrome)	-	0.058 lux / 0.029 lux	-	0.052 lux / 0 lux²	0.058 lux / 0 lux²	_
	4.7-84.6 mm	Angle of View	4.1°-60°			-	-	
0	4.7-84.6 mm F1.6, P-iris	Minimum Illumination (color / monochrome)	0.039 lux / 0.02 lux			-	-	



AUDIO & POWER

ė

Audio Compression Method	Opus, G.711 PCM 8 kHz
Audio Input/Output	Line level input/output
External I/O Terminals	Alarm in, alarm out
External Power Source	VDC: 12V, VAC: 24V
PoE Power Source	IEEE802.3af Class3 compliant

please refer to camera datasheet. ² With optional IR.

³ Not all resolutions and lens combinations are valid. Please see product datasheet for details.
⁴ Additional license required — see page 38.

¹ With 9-22 mm lens. Max IR illumination distances varies based on lens and temperature -

Part number varies based on camera resolution () and lens option number ().



Features next-generation video analytics to provide a smarter and more powerful video security solution from the moment you set it up.

SPECIFICATIONS			0 20
MODEL NAME	COMPACT BULLET	BULLET	PTZ
PART NUMBER ¹	6.0C-H5EX-A0-CO1 6.0C-H5EX-B0-CO1 6.0C-H5EX-C0-CO1	2.0C-H5EX-A0-B01 2.0C-H5EX-F1-B01 2.0C-H5EX-A2-B01 2.0C-H5EX-F3-B01 2.0C-H5EX-B0-B01 2.0C-H5EX-G1-B01 2.0C-H5EX-B2-B01 2.0C-H5EX-G3-B01	2.0C-H5EXPTZ-A0-B030 2.0C-H5EXPTZ-B0-B030 2.0C-H5EXPTZ-C0-B030
Resolution	6 MP	2 MP	
Image Sensor	1/1.8" progressive scan CMOS	1/2.8" progressive scan (CMOS
Max. Dynamic Range (dB)		120 dB	
Max. Image Rate (50 Hz / 60 Hz)	25 fps / 30 fps	60 fps	
Lens	4.9-8 mm	4.3-129 mm (30x zoor	n)
Minimum Illumination	0.055 lux in color mode 0.028 lux in monochrome mode	0.1 lux (F/1.6) in color m 0.03 lux (F/1.6) in monochror	
Horizontal Angle of View (Aspect Ratio)	(16:9) 50°-91°; (3:2) 47°-72°	(16:9) 3.1°-64°	
Vertical Angle of View (Aspect Ratio)	(16:9) 29°-51°; (3:2) 27°-48°	(16:9) 1.7°-38°	
Certifications/Directives		UL, cUL, CE, RCM	
Safety		UL/CSA 62368-1, EN/IEC 62368-1	
Environmental	EN/IEC 605	529: IP66, IP67, IP68, IP69; EN 60068-2-52: salt spray; UL50E: 4X, 6	Р
Electromagnetic and Explosion Protection	Cameras were tested to Hazloc Canada, Hazloc I	JS, ATEX, IECEx, INMETRO, KCs and EAC Ex standards. For full det	ails, please refer to camera datasheet.

KEY FEATURES



¹Model number variations are contingent on cabling options – please refer to camera datasheet. Cameras certified by Videotec S.P.A., model MMX.

Ġ

H5A FISHEYE CAMERAS

Provides 360° panoramic views of large areas from a single vantage point. Offers superior situational awareness with no blind spots for a cost-effective solution, along with multiple mounting and accessory options for easy installation.





SPECIFICATIONS

MODEL NAME	SURFACE M	OUNT DOME	IN-CEILING MOUNT INDOOR DOME	
PART NUMBER WITH OPTIONAL IR ILLUMINATORS	8.0C-H5A-FE-D01 8.0C-H5A-FE-D01-IR	12.0W-H5A-FE-D01 12.0W-H5A-FE-D01-IR	8.0C-H5A-FE-DC1	12.0W-H5A-FE-DC1
Resolution	8 MP	12 MP	8 MP	12 MP
Image Sensor (progressive scan CMOS)	1/1.8"	1/2.3"	1/1.8"	1/2.3"
Max. Dynamic Range	120+ dB			
Max. Image Rate (50 Hz / 60 Hz)	25 fps / 30 fps			
Max. IR Illumination Distance (high power 850 nm LEDs, at 0 lux)	17 m (55 ft)	12 m (39 ft)	_	_
Environmental	IK10 Impact Rating, IP66 and IP67 Weather Rating IP5X Rating			Rating

LENS					
Fishovo	Field of View	360°	-	360°	-
Fisheye, 1.4 mm, F/2.0 Minimum Illumination (color / monochrome)	With IR: 0 lux Without IR: (0.2 lux / 0.1 lux)	-	Without IR: (0.2 lux / 0.1 lux)	-	
Fishovo	Field of View	-	360°	-	360°
Fisheye, 1.6 mm, F/2.0	Minimum Illumination (color / monochrome)	-	With IR: 0 lux Without IR: (0.38 lux / 0.19 lux)	_	Without IR: (0.38 lux / 0.19 lux)



AUDIO, POWER & STORAGE

\ virit

Audio Compression Method	Opus, G.711 PCM 8 kHz
Audio Input/Output	Line level input and output and built-in microphone (can be enabled)
External I/O Terminals	Alarm in, alarm out
External Power Source	With IR: VDC: 12 V $\pm 10\%$, 26 W min Without IR: VDC: 12 V $\pm 10\%$, 11 W min
PoE Power Source	With IR: PoE+: IEEE 802.3at Class 4 Without IR: PoE: IEEE 802.3af Class 3
Onboard Storage	2 × microSD/microSDHC/microSDXC slot – video speed class required. Class V10 or better recommended. Currently one of the two SD card slots is available for onboard storage.

¹ Additional license required — see page 38.

² Adaptive IR technology available on surface mount only.

H5A CORNER CAMERAS

Anti-ligature, no-grip and vandal-resistant, the H5A Corner camera can handle the harshest attempts to destroy, detach, attach to or disable it in high-risk environments.



SPECIFICATIONS

MODEL NAME		H5A CORNER, S	H5A CORNER, STAINLESS STEEL		H5A CORNER, COLD-ROLLED STEEL		
PART NUMBER		BC-H5A-	CR1-IR-SS	C-H5A-CR1-IR			
Resolution 🚯		3 MP	5 MP	3 MP	🕒 MP		
Image Sensor			1/2.8" progressive scan CMOS				
Max. Dynamic Range WDR Off: 83 dB WDR On: 126 dB							
Max. Image Rate (50 Hz / 60 Hz)			WDR Off: 25 fps / 30 fps WDR On: 20 fps / 20 fps				
Max. IR Illumination Distance ¹ (high power 940 nm LED)			15 m (49 ft)				
Environmental			IP66 and IP67 Weather Rating, NEMA 4X Enclosure Rating, IK10+ Impact Rating IK10+ Impact Rating				
LENS (REMOTE	ZOOM AND FOCUS)						
Horizontal Angle of View (16:9 and 4:3)			34° – 1	05°			
3 - 9 mm,	Vertical Angle of View (16:9 / 4:3)		19° – 57° / 2	26° – 77°			
F1.3, P-Iris	Minimum Illumination (color / monochrome)	0.0	0.027 lux in color mode, 0.014 lux in monochrome mode, 0 lux with IR				



AUDIO, POWER & STORAGE

ė

Audio Compression Method	Opus, G.711 PCM 8 kHz
Audio Input/Output	Line level I/O or built-in microphone
External I/O Terminals	Alarm In, Alarm Out
External Power Source	VDC: 12 V \pm 10%, 12 W min; VAC: 24 V \pm 10%, 13 VA min
PoE Power Source	IEEE802.3af Class 3 compliant
Onboard Storage	microSD/microSDHC/microSDXC slot – video speed class required. Class V10 or better recommended.

¹ IR illumination power may be reduced at higher operating temperatures. ² Additional license required — see page 38.

Part number varies based on camera resolution (B).

H5A DUAL HEAD CAMERAS

The new Avigilon H5A Dual Head Camera is a cost-effective and low profile dual-sensor camera that brings enhanced security to any site, by increasing coverage and minimizing blind posts for those hard to secure areas.

SPECIFICATIONS



ŵ

MODEL NAME	SURFACE MOUNT DUAL HEAD CAMERA		
PART NUMBER	₿ C -H5DH-D01-IR		
Resolution 🚯	() MP (2x 3 MP) () MP (2x 5 MP)		
Image Sensor	1/2.7" progressive scan CMOS		
Max. Dynamic Range	WDR Off: up to 82 dB, WDR On: up to 120 dB		
Max. Image Rate (50 Hz / 60 Hz)	Analytics ¹ : 24 fps / 25 fps Analytics ¹ : 15 fps / 12.5 fps High Frame Rate Mode: 30 fps / 25 fps High Frame Rate Mode: 24 fps / 20 fps		
Max. IR Illumination Distance ² (high power 850 nm LED)	Wide: 15 m (49 ft) , Tele: 30 m (98 ft)		
Environmental	UL/CSA/IEC 60950-22, IEC 62262 IK10+ Impact Rating		
Lens	3.35-7.0 mm, F/1.93 remote focus and zoom		

KEY FEATURES

×	9	
Ē	_	



Next-Generation Video Analytics



2	FIPS-Compliant
)	Cryptography Available

Extended Temperature



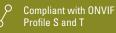
FIPS 140-2



LightCatcher Technology

Range

Detection Facial Recognition 10 Technology



H.264 & H.265 HDSM SmartCodec Technology, Motion JPEG ЯWk

Invisible IR LED Light \bigcirc

Audio Recording こ()) Capabilities (Optional)

No Face Mask Detection, Occupancy Counting, Social Distancing Technology

LEARN MORE



AUDIO, POWER & STORAGE

Audio Compression Method	Opus, G.711 PCM 8 kHz
Audio Input/Output	Line level I/O
External I/O Terminals	Alarm In, Alarm Out
External Power Source	13W max
PoE Power Source	IEEE802.3af Class 3 compliant
Onboard Storage	2 × microSD/microSDHC/microSDXC slot – video speed class required. Class V10 or better recommended. Currently one of the two SD card slots is available for onboard storage.

¹ Maximum image rate with analytics enabled on all sensors.

² IR illumination power may be reduced at certain operating temperatures. ² Additional license required — see page 38.

Part number varies based on camera resolution (3)



H5A-PTZ CAMERAS

Combines 360° views for wide area coverage and powerful 36x zoom for long range, evidentiary detail to help you monitor vast areas with ease.





SPECIFICATIONS

MODEL NAME		INDOOR IN-CEILING		INDOOR/0	INDOOR/OUTDOOR PENDANT	
PART NUMBER		B C-H5A-PTZ-DC36		BC-H	B C-H5A-PTZ-DP36	
Resolution (2 MP	4 MP 8 MP	(2) MP	4 MP 8 MP	
Image Sensor		1/2.8" progressive scan CMOS	1/2.5" Type "Exmor R" CMOS Se	nsor 1/2.8" progressive scan CMOS	1/2.5" Type "Exmor R" CMOS Sens	
Optical Zoom			Image Stabilization O	ff: 36x, Image Stabilization On: 30x		
Pan			360°, e	ndless, 300°/second		
Tilt			-10° to 9	0°, e-Flip, 300°/second		
Max. Dynamic Rang	e	True WDR: 120+ dB	Digital WDR: 100+ dB	True WDR: 120+ dB	Digital WDR: 100+ dB	
Max. Image Rate		60 fps	30 fps	60 fps	30 fps	
Environmental		IK10 Impact Rating			IK10 Impact Rating, IP66 and IP67 Weather Rating, NEMA 4X Enclosure Rating	
LENS (REMOTE ZO	DOM AND FOCUS)					
	Horizontal Angle of View	63.7° – 1.9°	-	63.7° – 1.9°	-	
4.3 mm to 129 mm, F/1.6 – F/4.7,	Vertical Angle of View	38.5° – 1.1°	_	38.5° – 1.1°	_	
autofocus	Minimum Illumination (color / monochrome)	0.1 lux (F/1.6) / 0.03 lux (F/1.6)		0.1 lux (F/1.6) / 0.03 lux (F/1.6)	-	
	Horizontal Angle of View	-	69.7° – 2.2°	-	69.7° – 2.2°	
4.4 mm to 88 mm, F/2.0 – F/3.8	Vertical Angle of View	-	42.8° – 1.3°	-	42.8° – 1.3°	
r/2.U — Γ/3.ŏ	Minimum Illumination (color / monochrome)	-	0.3 lux (F/2.0) / 0.09 lux (F/2.0) —	0.3 lux (F/2.0) / 0.09 lux (F/2.0)	

KEY FEATURES

Q	Next-Generation Video Analytics ¹	 •	Unusual Activity Detection
	Avigilon Appearance Search Technology ¹		Facial Recognition Technology
	Wide Dynamic Range Support	Ŷ	Compliant with ONVIF Profile S, T and G
FIPS 140-2	FIPS-Compliant Cryptography Available²	ł₩ķ	H.264 & H.265 HDSM SmartCodec Technology, Motion JPEG
	No Face Mask Detection & Occupancy Counting		
LEA Moi		2 MP	4 MP / 8 MP

AUDIO, POWER & STORAGE

Audio Compression Method	Opus, G.711
Audio Input/Output	Line level input/output
External I/O Terminals	2 alarm in, 2 alarm out
External Power Source	24 VDC ±10%; 24 VAC rms ±10%, 50 or 60 Hz
PoE Power Source	60 W PoE: IEEE 802.3bt Class 6 PoE++, 60 W Cisco UPoE, Microsemi 60 W or higher midspans
	30 W PoE: IEEE 802.3bt, 802.3at Class 4 PoE+
Onboard Storage	2 × microSD/microSDHC/microSDXC slot – video speed class required. Class V10 or better recommended.

¹ At home position only.

 \geq

² Additional license required — see page 38.

Part number varies based on camera resolution (8).

H5A RUGGED PTZ CAMERA

No matter how hard conditions get, this reliable and durable camera can withstand the most severe weather conditions, extreme impact and wind speeds up to 143 mph (230 kph).



ŵ

SPECIFICATIONS

MODEL NAME	2 MP H5A RUGGED PTZ	4 MP H5A RUGGED PTZ	8 MP H5A RUGGED PTZ
PART NUMBER	2.0C-H5A-RGDPTZ-DP36	4.0C-H5A-RGDPTZ-DP36	8.0C-H5A-RGDPTZ-DP36
Resolution	2 MP	4 MP	8 MP
Image Sensor (progressive scan CMOS)	1/2.8" Progressive Scan CMOS	1/2.5" Type "Exmo	r R" CMOS Sensor
Max. Dynamic Range	120+ dB	100) dB
Max. Image Rate	Up to 60 fps	Up to	30 fps
Environmental	Type 4X/6P; N	/IL-STD-167-1A and 810G; IK10; IP66, 67 and 68;	NEMA TS2
LENS			
Lens	4.3 to 129 mm, F/1.6 - F/4.7, autofocus	4.4 to 88 mm	, F/2.0 - F/3.8
Angle of View	Horizontal: 63.7° - 1.9° Vertical: 38.5° – 1.1°	Horizontal: Vertical: 4:	69.7° - 2.2° 2.8° – 1.3°
Zoom		36x ¹	
Minimum Illumination	0.1 lux (F/1.6) in color mode; 0.03 lux (F/1.6) in monochrome mode	0.3 lux (F/2.0) 0.09 lux (F/2.0)	in color mode; in monochrome
IR & WHITE LIGHT ILLUMINATION – OPTIONAL			
AVUEI8AA: IR Illuminator, 850 nm	Up to 100 m (328 ft)	Up to 30	m (98 ft)
AVUEI8AAP: Long Distance IR Illuminator, 850 nm	Up to 200 m (656 ft)	Up to 75	m (246 ft)
AVUEI9AA: IR Illuminator, 940 nm	Up to 75 m (246 ft)	Up to 20	m (66 ft)
AVUEIWAA: White Light Illuminator	Up to 150 m (492 ft)	Up to 50	m (164 ft)
AVUEIWAAP: Long Distance White Light Illuminator	Up to 200 m (656 ft)	Up to 100	m (328 ft)
JEIWAA: White Light Illuminator	Up to 150 m (492 ft)	Up to 50	m (164 ft)



AUDIO, POWER & STORAGE

Audio Input/Output	None
External I/O Terminals	2 Alarm In, 2 Alarm Out
External Power Source	24 VDC $\pm 10\%$ or 24 VAC rms $\pm 10\%$, 50 or 60 Hz
PoE Power Source ⁴	90 W PoE: Phihong POE90U-1BT6-A-RC (Avigilon part number POE-INJ-BT-90W-NA)
Onboard Storage	MicroSD/microSDHC/microSDXC slot – video speed class card required. Class V10 or better recommended.

¹ 36x zoom is achieved with Image Stabilization off. Image Stabilization set to on will provide 30x zoom ² Analytics and AI capabilities are based on the home position only.

³ Additional license required — see page 38.

⁴ High power PoE is only guaranteed with the Phihong POE90U-1BT6-A-RC (Avigilon part number POE-INJ-BT-90W-NA). Contact Avigilon <u>Sales</u> or <u>Technical Support</u> for more information.

H5SL CAMERAS

Features wide and long-range lens variants that are available in a variety of resolutions to provide you with a simple, flexible and cost-effective security solution.

SPECIFICATIONS		I.C.	0	•			818° 37				O CERTAR	
MODEL NAME		H5SL I	BULLET			H5SL DOMI	E (OUTDOOR))		H5SL DOM	E (INDOOR)	
PART NUMBER						BC-H	5SL-D01			R C-H	5SL-D1	
WITH OPTIONAL IR ILLUMINATORS		RC-H5S	L-BO L -IR			RC-H5	SL-D01-IR			RC-H5	SL-D1-IR	
Resolution per Sensor (MP) 🚯	13	2.0	3.0	5.0	13	2.0	3.0	5.0	13	2.0	3.0	5.0
Image Sensor (progressive scan CMOS)						1/:	2.8″					
Max. Dynamic Range						12	0 dB					
Max. Image Rate		30 fps		25 fps		30	fps			30 fps		25 fps
Max. IR Illumination Distance		70 m (230 ft)1					30 m (100 ft) ¹			
Environmental			IK10 impact	rating, IP66	and IP67 we	eather rating	1				_	

LEI	NS OPTIONS 🚺	(REMOTE ZOOM AND FOC	US)				
	3–9 mm,	Max. Angle of View ³		-	-	$35^\circ - 90^\circ$	-
0	5–5 mm, F1.4	Minimum Illumination (color / monochrome)		-	-	0 lux ²	_
0	3.1–8.4 mm,	Max. Angle of View ³	34° – 91°	35° – 90°	35° – 90°	-	35° – 90°
U	F1.6	Minimum Illumination (color / monochrome)			0 lux ²		
•	9.5–31 mm,	Max. Angle of View ³	-	10° – 32° 9.5° – 30°		-	
2	F1.4	Minimum Illumination (color / monochrome)	-	0 lux²		-	



AUDIO, POWER & STORAGE

ė

Audio Compression Method	Opus, G.711 PCM 8 kHz
Audio Input/Output	Line level input/output
External I/O Terminals	Alarm in, alarm out
PoE Power Source	IEEE802.3af Class3 compliant
Onboard Storage	microSD/microSDHC/microSDXC slot – video speed class required. Class V10 or better recommended.

¹ Varies based on camera settings and lens option — refer to datasheet.

² With optional IR.

³ Based on aspect ratio — refer to datasheet.

Part number varies based on camera resolution () and lens option number ().

H5M CAMERAS

Small and mighty, the H5M camera can handle tough environmental conditions while offering advanced AI technology for faster response times and simple installation.

SPECIFICATIONS



Ġ

-- 0

MODEL NAME	H5	5M		
PART NUMBER	B.0C-H5M-D01-IR			
Resolution (MP) 🚯	MP	MP		
Image Sensor (progressive scan CMOS)	1/2.8″			
Max. Dynamic Range (dual exposure)	110 dB			
Max. Image Rate	30 fps	24 fps		
Max. IR Illumination Distance (at 0 lux)	15 m (50 ft)			
Environmental	-30 °C to +55 °C (-22 °F to 131 °F)			

LENS		

2.8mm, F1.2,	Angle of View	(16:9) 112° (5:4) 72° (4:3) 82°	(5:4) 103° (4:3) 104°
IR Corrected	Minimum Illumination (color / monochrome)	0.04 lux / 0.02 lux	0.02 lux / 0.01 lux



AUDIO, POWER & STORAGE

External I/O Terminals	None
PoE Power Source	IEEE802.3af Class 0 compliant
Onboard Storage	None

Part number varies based on camera resolution 🚯

H4 MINI DOME CAMERAS

Our smallest and most discreet camera, providing exceptional image quality for your indoor security needs at an entry-level price point.

SPECIFICATIONS




--- 0 --- 0

ŵ

MODEL NAME	H4 MINI DOME			
PART NUMBER		BC-H4M-D1		
WITH OPTIONAL IR ILLUMINATORS	C-H4M-D1-IR			
Resolution 🚯	1.3 MP	2 MP	3 MP	
Image Sensor (progressive scan CMOS)		1/2.8″		
Max. Dynamic Range		100 dB		
Max. Image Rate	30 fp	S	20 fps	
Max. IR Illumination Distance (at 0 lux)	10 m (33 ft)			
Environmental		Indoor applications		

LENS			
2.8mm, F1.2,	Angle of View	(5:4) 74° (16:9) 110°	(5:4) 94° (16:9) 100° (4:3) 100°
IR Corrected	Minimum Illumination (color / monochrome)	0.01 lux / 0 lux ¹	0.02 lux / 0 lux ¹



AUDIO, POWER & STORAGE

External I/O Terminals	None
PoE Power Source	IEEE802.3af Class 0 compliant
Onboard Storage	None

¹ With optional IR.


Part number varies based on camera resolution (3).

H4 MULTISENSOR CAMERAS

Combines self-learning video analytics with exceptional coverage, featuring three or four individually-adjustable camera sensors that can be positioned to monitor virtually any area.

SPECIFICATIONS		avigiLon	T.		avioleon			
MODEL NAME		3-SENSOR 4-SENSOR						
PART NUMBER ¹		BC-H4A-3MH-C			B C-H4A-4MH- C			
Resolution 🚯 (total / per sensor)	9 MP / 3 MP	15 MP / 5 MP	24) MP / 8 MP	12 MP / 3 MP	20 MP / 5 MP	32 MP / 8 MP		
Image Sensor (progressive scan CMOS)	1/	/2.8″	1/2.5″	1/.	2.8″	1/2.5″		
Max. Dynamic Range			100) dB				
Max. Image Rate ²	30 fps	20 fps	15 fps	20 fps	15 fps	10 fps		
Max. IR Illumination Distance (at 0 lux)			30 m	(98 ft)				
Environmental		IP66 weather rating, IK10 impact rating. Surface Mount and Pendant only.						

LENS OPT	LENS OPTIONS (Remote Zoom and Focus)							
2.8 mm,	Total Coverage 🕑	(270°	-	360°	-			
F1.2	Minimum Illumination (color / monochrome)	0.025 lux / 0.005 lux ⁴	-	0.025 lux / 0.005 lux	_			
4 mm, F1.6	Total Coverage 🕑	180°		_				
	Minimum Illumination (color / monochrome)	0.05 lux / 0.010 lux ⁴		-				
4 mm,	Total Coverage 🕑	-	270 °	_	360 °			
F1.8	Minimum Illumination (color / monochrome)	-	0.2 lux / 0.04 lux ⁴	_	0.2 lux / 0.04 lux ⁴			
5.2 mm,	Total Coverage 🕑	-	180°	-				
F1.8	Minimum Illumination (color / monochrome)	-	0.2 lux / 0.04 lux ⁴	_				



AUDIO, POWER & STORAGE

ė

Audio Compression Method	G.711 PCM 8 kHz
Audio Input/Output	Line level input/output
External I/O Terminals	Alarm in, alarm out
External Power Source	24 VDC \pm 10%; 24 VAC rms \pm 10%, 50 or 60Hz
PoE Power Source	25.5W PoE+, IEEE 802.3at Type 2 PoE Plus With IR: 51W PoE++ Without IR: 25.5W PoE+, IEEE 802.3at Type 2 PoE Plus
Onboard Storage	MicroSD/microSDHC/microSDXC slot – video speed class required. Class V10 or better recommended.

¹ This is the part number for the camera module only. Please see accessories page for mounting adapters.
 ² Using High Frame Rate Mode. Image rate is affected by analytics settings — refer to camera datasheet.
 ³ Compatible with matching Avigilon 60W Injector.
 ⁴ 0 lux with optional IR illuminator.

Part number varies based on camera resolution () and coverage ().

H4 IR PTZ CAMERAS

Offers powerful zoom and IR technology to provide broad coverage and allow you to see up to 250 m (820 ft) in complete darkness.

SPECIFICATIONS

SFEGIFI	CATIONS		9				
MODEL NAME		H4 IR	PTZ				
PART NUMBER		B.OC-H4IR	PTZ-DP 2				
WITH OPTION	AL WIPER	(B.OC-H4IRP	TZ-DP 2-WP				
Resolution 🚯		1 MP	2 MP				
Image Sensor (pro	gressive scan CMOS)	1/2	.8″				
Optical Zoom 💋		45 x	3 D x				
Pan		360°, endless,	360°, endless, 300°/second				
Tilt		-20° to 90°, Auto-Fli	p, 300°/second max				
Max. Dynamic Ra	nge	120-	+ dB				
Max. IR Illuminati	on Distance (at 0 lux)	250 m (250 m (820 ft)				
Environmental		IP66 weather rating, IK10 impact rating					
LENS (REMOTE	ZOOM AND FOCUS)						
4.3–129 mm,	Angle of View	1.5° – 63.7°	2.3° – 63.7°				
F1.6–F4.7, Autofocus	Minimum Illumination	01	Х				

 \sim



AUDIO, POWER & STORAGE

ė

Audio Compression Method	G.711 PCM 8 kHz
•	
Audio Input/Output	Line level input/output
External I/O Terminals	4 alarm in, 2 alarm out
External Power Source	VDC: 24 V, VAC: 24 V
PoE Power Source	60W PoE++ or 90W PoE++*
Onboard Storage	microSD/microSDHC/microSDXC slot

* Power consumption depends on temperature requirements. Compatible with matching Avigilon 60W or 95W Injector.

Part number varies based on camera resolution (3) and zoom capabilities (2).

H4 THERMAL CAMERAS

Combines patented self-learning video analytics with thermal technology to provide you with long-range perimeter protection, even under the most challenging conditions.

SPECIF	ICATIONS		General C	5		0	-		
MODEL NAME			H4 THERMAL QVGA			H4 THERMAL VGA			
PART NUMBE	R	320S-H4A-THC- B050	320S-H4A-THC- B024	320S-H4A-THC- B012	640S-H4A-THC- B050	640S-H4A-THC- B024	640S-H4A-THC- B012 ¹		
Resolution			320x256 ²			640x512 ³			
Sensitivity				NETD	<60mK				
Image Sensor				Uncooled VOx I	Microbolometer				
Dynamic Range				-40 °C to 225 °C	(-40 °F to 437 °F) ⁴				
Operating Temp	erature Range			-40 °C to +65 °C	5 °C (-40 °F to 149 °F)				
Environmental		IP66	weather rating, IK10 impact r	rating	IP66 and IP67 weather rating, IK10 impact rating ⁵				
ONVIF Compliar	ice		Profile S and Profile T		Profile S				
LENS OPTION	Angle of View	45.9°	_	_	_	_	_		
Athermalized	Classified Object Detection Range	Human: 68 m (224 ft) Vehicle: 80 m (263 ft) ⁶	_	-	_	-	_		
9.1 mm, F1.0,	Angle of View	-	21.6°	-	-	_	-		
Athermalized	Classified Object Detection Range	-	Human: 150 m (493 ft) Vehicle: 160 m (525 ft) ⁶	-	-	-	-		
8.7 mm, F1.0,	Angle of View	_	_	_	50.7°	_	_		
Athermalized Classified Object Detection Range		_	_	_	Human: 120 m (394 ft) Vehicle: 142 m (466 ft) ⁶	_	_		
18.0 mm, F1.0,	Angle of View	_	_	10.8°	_	24.3°	_		
Athermalized	Classified Object Detection Range	_	_	Human: 220 m (722 ft) Vehicle: 225 m (739 ft) ⁶	_	Human: 210 m (689 ft) Vehicle: 225 m (739 ft) ⁶	_		
36.0 mm, F1.0,	Angle of View	_	_	_	_	_	12.2°		
Athermalized	Classified Object Detection Range	_	_	_	_	_	Human: 310 m (1017 ft) Vehicle: 319 m (1047 ft) ⁶		



×.

Maximum Image Rate of 8.6 fps Video Analytics

LEARN MORE



XMk

H.264 HDSM SmartCodec Technology, Motion JPEG

AUDIO, POWER & STORAGE

\ virit

Audio Compression Method	G.711 PCM 8 kHz
Audio Input/Output	Line level input/output
External I/O Terminals	Alarm in, alarm out
External Power Source	VDC: 12 V, VAC: 24 V
PoE Power Source	IEEE802.3af Class 3 compliant
Onboard Storage	SD/SDHC/SDXC slot (minimum class 4, class 6 or better recommended)
¹ Image shows this model.	⁴ May vary based on operating temperature.
² Can be scaled up to 640x512.	⁵ Enclosure only.
³ Can be scaled down to 320x256.	⁶ Detection ranges may vary in different weather conditions.

H4 ELEVATED TEMPERATURE DETECTION (ETD) SOLUTION

Provides a low friction, contactless alternative to traditional screening methods and enables high-throughput pre-screening of people to detect indications of elevated body temperature.

SPECIFICATIONS



ė

MODEL NAME	H4 ELEVATED TEMPERATURE DETECTION SOLUTION
PART NUMBER	H4A-ETD-KIT
Image Sensor	640x512
Accuracy	± 0.5 °C (± 0.9 °F) for ambient temperature 18–25 °C (65–77 °F)
Sensitivity	NETD <60mK
Pixel Pitch	12 µm
Spectral Range	8 µm to 14 µm
Operating Temperature	18 to 25 °C (65 to 77 °F)
Aspect Ratio	5:4
Angle of View (H x V)	50.7° x 40.4°
Imaging Rate	8.6 fps
Lens	8.7 mm, F1.0, Athermalized
Environmental	IK10 Impact Rating ¹

KEY FEATURES



J Temperature Overla



Temperature Overlay on Detected Face



)) Audio Capabilities

Elevated

LEARN MORE



Auto Detection of Inner

H.264 HDSM SmartCodec Technology

Canthus Region

 $(\bigcirc$

ЯWk

KIT INCLUDES

Bullet camera	
Blackbody	
2 Tripods	
2 Tilt Adapters	


¹ Enclosure only

H4ES CAMERA LINE

Combines HD imaging, self-learning video analytics, network video recorder functionality and embedded ACC[™] software to create an all-in-one video security solution.

SPECIFIC	ATIONS		aviciLon		[assicon	,		avioilon	0	ανιση	LON	0
MODEL NAME		OUTDOO	R DOME –	SURFACE	OUTDOO	R DOME – I	PENDANT	INDOO	R/OUTDOOF	R BULLET		BOX	
PART NUMBER	128 GB ONBOARD STORAGE	1.0C-	H4A-12G-D	01-IR	1.0C	-H4A-12G-D	P1-IR	B .0C-	H4A-12G-B	O L -IR	1.0C-H4A-12G-B1		-B1
	256 GB ONBOARD STORAGE	B .0C	-H4A-25G-I	D01-IR	B .00	-H4A-25G-I	DP1-IR	B .0C-	H4A-25G-B	O L -IR	ß	0C-H4A-25(i-B1
Resolution (MP) 🚯		0	0	3	0	0	3	0	0	3	0	2	3
Image Sensor (progr	ressive scan CMOS)						1/2	.8″					
Max. Dynamic Rang	е						120	dB					
Max. IR Illumination	Distance (at 0 lux)			30 m	(98 ft)				70 m (230 ft)1		-	
Environmental				l	IK10 impact	rating, IP66 v	veather rating	1				-	
	External Power			VDC: 12 V,	VAC: 24 V			VD	C: 12 V, VAC:	24 V	VD	C: 12 V, VAC:	24 V
Power Source	PoE					PoE	IEEE802.3af	Class 3 com	oliant				
Onboard Storage (So	olid-State Drive)	128 GB	256 GB	256 GB	128 GB	256 GB	256 GB	128 GB	256 GB	256 GB	128 GB	256 GB	256 GB
	(REMOTE ZOOM AND FOCUS)												
2.0 mm	Max. Angle of View	30° -	- 91°	32° – 98°	30° -	- 91°	32° – 98°	30°	- 91°	32° – 98°		-	
3–9 mm, F1.3, P-Iris	Minimum Illumination (color / monochrome)	0.0	4 lux / 0.008	3 lux	0.0	04 lux / 0.008	lux	(0.04 lux / 0 lu	XL		_	

3	4.7–84.6 mm, F1.6, P-Iris	Minimum Illumination (color / monochrome)		_			0.08 lux / 0.1	016 lux
	47_846 mm	Max. Angle of View		-			$3.3^\circ-55^\circ$	$3.5^\circ - 59^\circ$
2	5-22 mm, F1.6, P-Iris	Minimum Illumination (color / monochrome)		-	0.08 lux /	0 lux	-	
	9–22 mm,	Max. Angle of View		-	14° - 29°	15° – 31°	-	
	11.3, 1-1113	(color / monochrome)	0.04 lux / 0.008 lux	0.04 lux / 0.008 lux	0.04 lux /	0 lux	_	



AUDIO, POWER & STORAGE

ŵ

Audio Compression Method	G.711 PCM 8 kHz
Audio Input/Output	Line level input/output
External I/O Terminals	Alarm in, alarm out

¹ With 9–22 mm lens. Max. IR illumination distance varies based on lens and temperature please refer to camera datasheet.

² High frame rate mode

Part number varies based on camera resolution () and lens option number ().

H4 VIDEO INTERCOM

Integrates a fisheye camera with a high-performance intercom, featuring echo-canceling and noise reduction technologies, for clear two-way communication.

Minimum Illumination


SPECIFICATIONS



ŵ

MODEL NAME	H4 VIDEO INTERCOM	
PART NUMBER	3.0C-H4VI-R01-IR	
Resolution	3 MP	
Image Sensor (progressive scan CMOS)	1/2.8"	
Max. Dynamic Range	120 dB	
Max. IR Illumination Distance (at 0 lux)	5 m (15 ft)	
Environmental	IP66 weather rating, IK10 impact rating ¹	
LENS		
Angle of View	170°	

Fisheye, 1.83 mm, F2.4, IR Corrected



AUDIO, POWER & STORAGE

Audio Compression Method	Opus, G.711
· · · · · · · · · · · · · · · · · · ·	
Audio Input/Output	Built-in microphone with hardware disable / built-in speaker
External I/O Terminals	1 alarm in, 2 alarm out, 1 tamper out
External Power Source	VDC: 12V
PoE Power Source	IEEE802.3af Class 3 compliant
Onboard Storage	microSD/microSDHC/microSDXC slot

0 lux

¹ IK08 Impact Rating on bubble.

FIPS CRYPTOGRAPHY SUPPORT

Enables Avigilon cameras to be deployed at sites requiring FIPS-compliant cryptography. Configure FIPS compliant (FIPS 140-2 Level 1 and 3) cryptography mode for supported Avigilon cameras to encrypt data-in-flight to Avigilon FIPS Series Network Video Recorders (NVR).

OPTIONAL FIPS LICENSE AVAILA	ABILITY	FIPS 140-2	FIPS 140-2
FIPS LEVEL Part number Description		FIPS LEVEL 1 ENCRYPTION CAM-FIPS Camera license to enable FIPS Level 1 cryptographic mode on H5A camera	FIPS LEVEL 3 ENCRYPTION CAM-FIPS-CRYPTR-L3 CRYPTR microSD cards enable hardware-based, tamper-proof protection of encryption keys and certificates for FIPS Level 3 cryptography on all Avigilon H5A Cameras equipped with micro SD card slots.
	H5 Pro Cameras	\checkmark	\checkmark
aviciLon Wollon	H5A Cameras ¹	\checkmark	\checkmark
aviolon (H5A Fisheye Cameras	\checkmark	\checkmark
	H5A Corner Cameras ¹	\checkmark	\checkmark
avioiLon	H5A Dual Head Cameras	\checkmark	\checkmark
	H5A-PTZ Cameras	\checkmark	\checkmark
	H5A Rugged PTZ Cameras	\checkmark	\checkmark

¹ Single microSD card slot, which can be used for either one of ONVIF Profile G recording or FIPS Level-3 encryption at any one time. Alternatively, customers may choose the camera license option for FIPS Level-1 encryption if the card slot is employed for ONVIF Profile G.

FIXED CAMERA ACCESSORIES

H5 PRO CAMERAS

ТҮРЕ	PART NUMBER
IP66-rated large housing w/ heater and wall arm	ES-HD-HWS-LG
Large housing w/ cooling fan and wall arm	ES-HD-CWS-LG
IP66-rated extra large house w/ heater. Wall arm sold separately.	ES-HD-HS-XL

H5 PRO CAMERA LENS OPTIONS

DESCRIPTION	PART NUMBER
Sigma 28mm f/1.4	LEF2814SI
Sigma 30mm f/1.4	LEFS3014SI
Tamron 35mm f/1.4	LEF3514TA
Canon 40mm f/2.8	LEF4028CA
Sigma 50mm f/1.4	LEF5014SI
Tamron 90mm f/2.8	LEF9028TA
Canon 16-35mm f/2.8	LEF163528CA2
Sigma 18-35mm f/1.8	LEFS183518SI
Tamron 24-70mm f/2.8 VC	LEF247028TA2
Tamron 70-200mm f/2.8 VC	LEF7020028TA
Tamron 150-600mm f/5-6.3 VC	LEF1506005TA

H5A DOME CAMERAS

ТҮРЕ	PART NUMBER
Clear dome bubble	H4A-DD-CLER1
	H4A-DC-CLER1
	H4A-DO-CLER1
	H4A-DP-CLER1
	H4A-DD-CLER1-BL*
	H4A-DC-CLER1-BL*
	H4A-DD-SM0K1
	H4A-DC-SMOK1
Smoke dome bubble	H4A-D0-SM0K1
	H4A-DP-SMOK1
	H4A-DD-SMOK1-BL*
Metal ceiling panel	H4A-DC-CPNL1
Indoor dome camera sidewall knockout plug, pack of 5	H4A-DD-SDWL1
Pendant NPT mount	H4A-MT-NPTA1
Pendant wall arm mount	H4A-MT-WALL1
Corner mount adapter	H4-MT-CRNR1
Pole mount adapter	H4-MT-POLE1
PoE injector	POE-INJ2-STD
USB WiFi adapter	H4-AC-WIFI1-NA
	H4-AC-WIFI2-EU

H5A BULLET & H4 THERMAL CAMERAS

-- 0 -- 0

(j

ТҮРЕ	PART NUMBER
Junction box	H4-B0-JB0X1
Corner mount adapter	H4-MT-CRNR1
Pole mount adapter	H4-MT-POLE1
PoE injector	POE-INJ2-STD
USB WiFi adapter	H4-AC-WIFI1-NA
USD WIFI audplei	H4-AC-WIFI2-EU

H5A BOX CAMERAS

ТҮРЕ	PART NUMBER
Small Format Enclosure	ES-HD-HWS-SM
Standard Format Enclosure	ES-HD-HWS
Standard Format Enclosure for cameras with vented cooler	ES-HD-CWS
Optional PoE+ power module ¹	ES-HD-IPM
Large pole mount for pole diameter 210mm (8.2 in) to 225mm (8.85 in)	ES-HD-MNT-POLE-LG
Medium pole mount for pole diameter 80mm (3 in) to 150mm (5.9 in)	ES-HD-MNT-POLE-MD
Ceiling arm mount ²	ES-HD-MNT-ARM

¹ Compatible with ES-HD-HWS, ES-HD-CWS, ES-HD-HWS-LG, ES-HD-CWS-LG.

² Compatible with ES-HD-HWS-SM, ES-HD-HWS, ES-HD-CWS, ES-HD-HWS-LG and ES-HD-CWS-LG.

H5A FISHEYE CAMERAS

ТҮРЕ	PART NUMBER
NPT adapter for the H5A Fisheye surface mount camera	H5A-FE-MT-NPTA1
Pendant wall mount, compatible with H5A-FE-MT-NPTA1	CM-MT-WALL1
Aluminum corner mounting bracket, compatible with CM-MT-WALL1	H4-MT-CRNR1
Package of 3 dome replacement parts for H5A Fisheye surface mount camera	H5A-FE-DD-CLER1
Metal ceiling panel to reinforce the existing ceiling tile in suspended ceiling installations for H5A Fisheye in-ceiling mount camera	H5A-FE-DC-CPNL1

H5A CORNER CAMERAS

DESCRIPTION	PART NUMBER
USB Wi-Fi adapter	H4-AC-WIFI2-NA / H4-AC-WIFI2-EU
3.5 mm jack with 1.8 m fly wire	CM-AC-AVI01

FIXED CAMERA ACCESSORIES

H5A DUAL HEAD CAMERA

ТҮРЕ	PART NUMBER
Replacement Dome Cover	H5DH-DI-CLER1
Optional Junction Box Mounting Adapter	H5DH-DO-JBOX1
Optional Pendant NPT Mounting Adapter	H5DH-MT-NPTA1
Pendant Wall Mount Arm	CM-MT-WALL1
Corner Mounting Bracket	H4-MT-CRNR1
Pole Mounting Bracket	H4-MT-POLE1
PoE injector	POE-INJ2-STD
USB WiFi adapter	H4-AC-WIFI1-NA
	H4-AC-WIFI2-EU

H5A-PTZ CAMERA

ТҮРЕ	PART NUMBER
NPT Pendant Adapter	IRPTZ-MNT-NPTA1
Wall Arm Mount	IRPTZ-MNT-WALL1
Pole Mounting Bracket	H4-MT-POLE1
Corner Mounting Bracket	H4-MT-CRNR1
Metal Ceiling Panel for In-Ceiling Installation	PTZMH-DC-CPNL1
Clear Bubble Assembly - Replacement	PTZH5A-CLER1
Smoked Bubble Assembly - Replacement	PTZH5A-SMOK1
Gigabit 802.3bt 60W PoE Injector, single port.	POE-INJ-BT-60W-NA
30W PoE+ Injector. Injector operational temperature range is -20°C (-4°F) to 40°C (104°F). NA/EU/UK/AU options available.	POE-INJ2-PLUS-NA
H4 In-Ceiling PTZ audio retrofit kit	PTZ-ACCS-IC-RETRO
Cable gland nut kit, pack of 10	H5PTZ-ACCS-CABL1

H4 IR PTZ CAMERA

ТҮРЕ	PART NUMBER
Pendant wall mount	IRPTZMH-MT-WALL1
	IRPTZ-MNT-NPTA1
NPT adapter	H4-MT-CRNR1
	H4MT-POLE1

H5A RUGGED PTZ CAMERA

j

ТУРЕ	PART NUMBER			
Gigabit 802.3bt 90W PoE Injector, single port	POF-INJ-BT-90W-NA			
IR illuminator. 850 nm	AVUEI8AA			
Long distance IR illuminator, 850 nm	AVUEIBAAP			
IR illuminator, 940nm				
	AVUEI9AA			
White light illuminator	AVUEIWAA			
Long distance white light illuminator	AVUEIWAAP			
Wall arm mount	AVUEBWAA			
Parapet mounting bracket, internal cable channel	AVUEBPOAA			
Parapet mounting bracket with quick connectors, RJ45 (Ethernet & PoE) and 4 poles with screw terminal (power & I/O)	AVUEBP4AA			
Parapet mounting bracket with quick connectors, RJ45 (Ethernet & PoE) and 7 poles to weld (power & I/O) $$	AVUEBP7AA			
Pole mount adapter, stainless steel AISI 316L, compatible with wall arm mount	AVUEAP			
Corner mount adapter, stainless steel AISI 316L, compatible with wall arm mount	AVUEAC			
Parapet plate mount adapter, stainless steel AISI 316L, compatible with parapet mounting brackets	AVUEAW			
Washer pump, 5 L water tank, pump up to 5m (16.4 ft), 230VAC / 24VAC / 120VAC input	AVWASPT0V5L5M00			
Washer pump, 23 L water tank, pump up to 11m (36 ft), 230VAC / 24VAC / 120VAC input	AVWASPT0V23L11M00			
Washer pump, 23 L water tank, pump up to 30m (98 ft), 230VAC input	AVWASPT1V23L30M00			
Washer pump, 23 L water tank, pump up to 30m (98 ft), 120VAC input	AVWASPT3V23L30M00			
Communication box with power supply and switch, 220-230VAC, polycarbonate	AVCOMB100A			
Communication box with power supply and switch, 24VAC, polycarbonate	AVCOMB200A			
Communication box with power supply and switch, 120-127VAC, polycarbonate	AVCOMB300A			
Surge protector for the Ethernet line	AVSURGEPR			
Spare wiper blade	AVOUEWIPER			
Camera maintenance kit (includes 1 x power connector, 1 x I/O connector, 1 x safety chain coupling plate, 2 x M16 cable glands, 1 x M20 cable gland, 1 x reduction gasket for M20 cable gland, 1 x reduction gasket for M16 cable gland, 1 x base gasket, 1 x Allen wrench, 1 x 2.5A fuse)connector, 1 x safety chain coupling plate, 2 x M16 cable glands, 1 x M20 cable gland, 1 x reduction gasket for M16 cable gland, 1 x base gasket, 1 x Allen wrench, 1 x 2.5A fuse)	AVOUEMAN			

H5M CAMERA

ТҮРЕ	PART NUMBER
In-ceiling mount	H5M-MT-DCIL1
Package of 4 camera shroud replacement parts	H5M-DO-BZL1

FIXED CAMERA ACCESSORIES

H4 MINI DOME CAMERA

ТҮРЕ	PART NUMBER
Package of 5 black surface mount bezels	H4M-BZL-BL1
Grey in-ceiling mount adapter	H4M-MT-DCIL1
Black in-ceiling mount adapter	H4M-MT-DCIL1-BL
Grey pendant mount adapter	H4M-MT-NPTA1
Black pendant mount adapter	H4M-MT-NPTA1-BL
PoE injector	POE-INJ2-STD

¹ Compatible with ES-HD-HWS, ES-HD-CWS, ES-HD-HWS-LG and ES-HD-CWS-LG.

² Compatible with ES-HD-HWS-SM, ES-HD-HWS, ES-HD-CWS, ES-HD-HWS-LG and ES-HD-CWS-LG.
³ Compatible with ES-HD-HS-XL.

H4 MULTISENSOR CAMERA

ТҮРЕ	PART NUMBER
	H4AMH-AD-PEND1
Pendant wall mount	H4AMH-D0-C0VR1 or H4AMH-D0-C0VR1-SM0KE
(Order one of each of)	IRPTZ-MNT-WALL1
	Optional, H4AMH-AD-IRIL1
	H4AMH-AD-PEND1
NPT mount	H4AMH-D0-C0VR1 or H4AMH-D0-C0VR1-SM0KE
(Order one of each of)	IRPTZ-MNT-NPTA1
	Optional, H4AMH-AD-IRIL1
	H4AMH-AD-CEIL1
In-ceiling mount (Order one of each of)	H4AMH-DC-COVR1 or H4AMH-DC-COVR1-SMOKE
	Optional, H4AMH-DC-CPNL1 if ceiling panel needed
	H4AMH-AD-DOME1
Surface mount (Order one of each of)	H4AMH-D0-C0VR1 or H4AMH-D0-C0VR1-SM0KE
	Optional, H4AMH-AD-IRIL1
	9C-H4A-3MH-270
	9C-H4A-3MH-180
	15C-H4A-3MH-270
	15C-H4A-3MH-180
Camera modules	24C-H4A-3MH-270
	24C-H4A-3MH-180
	12C-H4A-4MH-360
	20C-H4A-4MH-360
	32C-H4A-4MH-360
Pole mount adapter	H4-MT-POLE1
Corner mount adapter	H4-MT-CRNR1
	ES-PS-S4
Optional injectors	ES-PS-MNT-POLE1
and switches	POE-INJ2-60W
	POE-INJ2-PLUS

H4SL & H5SL DOME CAMERAS

(j

-- 0

ТҮРЕ	PART NUMBER				
In-ceiling mount	H4SL-MT-DCIL1				
NPT adapter	H4SL-MT-NPTA1				
Pendant wall arm	CM-MT-WALL1				
USB WiFi adapter	H4-AC-WIFI1-NA				
	H4-AC-WIFI2-EU				
Corner amount adapter	H4-MT-CRNR1				
Pole mount adapter	H4-MT-POLE1				
Junction box	H4-B0-JB0X1				
PoE injector	POE-INJ2-STD				

H4 LPC CAMERA

ТҮРЕ	PART NUMBER
Pedestal and ceiling mount	ES-HD-MNT-PAR
Large pole mount	ES-HD-MNT-POLE-LG
Medium pole mount	ES-HD-MNT-POLE-MD
Small pole mount	ES-HD-MNT-POLE-SM
Wall reinforcing plate	ES-HD-MNT-PLATE
Corner mount adapter	ES-HD-MNT-CORNER

H4 VIDEO INTERCOM

ТҮРЕ	PART NUMBER
Surface mount adapter	H4VI-MT-SURF1
Safety relay	H4VI-AC-RELY1
PoE injector	POE-INJ2-STD





VIDEO INFRASTRUCTURE

Whether you need a few cameras to monitor strategic areas of your precinct or thousands of cameras to monitor city streets and transportation hubs, using a complete Avigilon solution helps take the risk out of deployment and maintenance. Avigilon Network Video Recorders (NVRs) and appliances are pre-configured for enhanced system performance and to save you time during deployment.

NVRS & WORKSTATIONS

All models come with high-performance recording technology, a three-year Avigilon warranty with dedicated support and added features for your security needs.

SPECIF	ICATIONS		•	[•		-		•		•			•	e			
MODEL NAME	Ē	NVR WOR	KSTATION		NVR4X	VALUE			NVR4X S	TANDARD)			NVR4X F	REMIUM	1	
PART NUMBE	R	NVR4-WI	KS- <mark>C</mark> TB		NVR4-V	AL- <mark>C</mark> TB		Н	D-NVR4X	-STD- C	ГВ		н	D-NVR4X	-PRM- C	Ств	
	Total Capacity 🕒	4	8	6	12	16	24	16	24	32	4 8	64	96	128	157	192	217
Storage (TB)	Configuration	1 x 3.5	o" HDD	Up to 4x3.5", hot-swappable			Up	Up to 8x3.5", hot-swappable Up to 1				to 12x3.5",				Up to 18x3.5", hot-swappable	
	Redundancy	-	-	RAID 5					RA	ND 6				RAI	D 60		
OS Volume	Configuration	1 x M.2 S	SD Drives	Virtual Disk					2xM.2 SSD Drives								
02 voiume	Redundancy	-	_		RA	ID 5			RAID 1								
Network Interfa	ice	2 x 1 GbE			2 x 1 GbE RJ-45 ports (1000Base-T), 2 x 10GbE SFP+ ports ¹			4 x 1 GbE RJ-45 ports (1000Base-T), 6 x 1 GbE RJ-45 ports (100 2 x 10GbE SFP+ ports ¹ 2 x 10GbE SFP+ ports ¹						RJ-45 (1000E 2 x 10G	1 GbE 5 ports 3ase-T), GbE SFP+ orts ¹		
Max. Recording	1 GbE	120 N	Vlbps	Up to 300 Mbps Up to 700 Mbps (max. 300 Mbps per connection) (max. 250 Mbps per connec				ection)	Up to 700 Mbps (max. 600 Mbps per con			oer connec	tion)				
Rate	10 GbE	-	-	-			Opt	tional 10 GbE add-on card Up to 1500 M (max. 1250 Mbps per									
Form Factor		Small For	rm Factor	1	U rack mo	ount chass	is				2U ra	ick mount (chassis				
Redundant Pow	er Supply	-	-		Sin	igle (option	nal second	l power su	oply availa	ble)			Dual	redundant	, hot-swap	pable	

CAMERA & ANALYTICS SUPPORT

		AVIGILON ANALYTICS CAMERAS ² NUMBER OF LPR LANES ³								
MODEL	ANALYTICS KIT	APPEARANCE SEARCH ONLY ⁰	FACIAL RECOGNITION + APPEARANCE SEARCH	5 FPS or (16KM/H OR < 10MPH)		10 FPS (<48KM/H OR <30MPH)		20 FPS (<100KM/H OR <62MPH)		30 FPS (<150KM/H OR <93MPH)
NVR4X Value	HD-NVR-ANK2-1	50	15	2		1		1		-
NVR4X Standard	Built-In	200	50	3		2		1		_
NVR4X Premium	Built-In	200	50	4		3		2		1

LEARN MORE



¹ Optional, transceivers not included.

²These performance figures are based on validation testing by Avigilon, using Avigilon Control Center[™] software version 7.6.4. Assumes appliance-wide average per camera rates of classified objects leaving the field of view:

-- 0 -- 0

- H5A cameras: one every second
- H4A cameras: one every two seconds

Non-analytics cameras running Classified Object Detection: one every second

Additional licenses may be required. For more information, contact Avigilon Sales.

³Assumes a 3 MP camera with 1 MP license plate scan area and Frames Per Second (FPS) to recognize license plates up to vehicle speeds in Kilometers Per Hour (KM/H) or Miles Per Hour (MPH). Results may vary according to camera mounting parameters. LPR does not require an Analytics Kit.

Part number varies based on total storage capacity G.

NVR4X PREMIUM FIPS SERIES

Pre-hardened FIPS-compliant Network Video Recorders provide secure, reliable and scalable platforms for high performance end-to-end security solutions to meet FIPS 140-2 Level 2 Security Requirements and protect data-at-rest.

SPECIFICATIONS

MODEL NAME			NVR4X PREMIUM FIPS SERIES								
PART NUMBER NVR4X-PRM-FIPS- C TB-NA											
	Total Capacity 🕒	64	64 96 128								
Storage (TB)	Configuration	Up to 12 x 3.5", hot-swappable drives									
	Redundancy		RA	AID 6							
	Configuration		2 x N	1.2 SSD							
OS Volume	Redundancy		RAID 1								
	OS	STIG-Compliant Microsoft Windows Server 2016									
Network Interface			2 x 10 GbE SFP+ ports (transceivers not included) 6 x 1 GbE RJ-45 ports (1000Base-T)								
Network Video	Network Connection (Recording Rate)	10 GbE – multiple connections ² (up to 1000 Mbps) 1 GbE – multiple connections (up to 600 Mbps)									
Streaming Performance ¹	Playback Rate	Up to 450 Mbps (while simultaneously recording video)									
Recording Storage Capacit	у		Up to 180 TB raw, 157 TB effective (RAID 6)								
Memory			2 x 16 GB DDR4								
Processor			Intel® Xeon®								
Avigilon Control Center [™] Edition Core, Standard and Enterprise compatible											
Form Factor	orm Factor 2U rack mount										
Local Viewing	Local Viewing No										

CAMERA & ANALYTICS SUPPORT

LEARN MORE

B

 \sim

	AVIGILON ANALYTICS CAMERAS ²				
MODEL	APPEARANCE SEARCH ONLY ³ OR	FACIAL RECOGNITION + APPEARANCE SEARCH ⁴			
NVR4X Premium FIPS Series	Up to 200 cameras	Up to 50 cameras			

¹ These performance figures are based on validation testing by Avigilon, using Avigilon Control Center software. For more information, <u>contact Avigilon Sales</u>.

² The 10 GbE network connection requires the HD-NVR4X-SFPPLUS-SR transceiver accessory.

-- 0

Y__)

³ Requires ACC Enterprise license and Avigilon H3A, H4A, or H5A analytic enabled cameras. The Avigilon Appearance Search camera support limit does not affect any NVR throughputs for simultaneous recording, playback and live streaming.

⁴ Cameras enabled for facial recognition must also be enabled for Appearance Search and will reduce the number of cameras available for Appearance Search. For more information, see the <u>ACC 7 Hardware</u> <u>Sizing Guidelines for Avigilon Appearance Search Technology and Facial Recognition</u>.

Part number varies based on total storage capacity **G**.



AI NVR

The Artificial Intelligence (AI) Network Video Recorder (NVR) is a purpose-built security-hardened NVR, with built-in server-side analytics that unlocks Avigilon's advanced AI capabilities on any connected video stream. All models come with high-performance recording technology and a 5-year Next Business Day (NBD) with onsite parts delivery warranty.

SPECIFICATI	ONS					
MODEL NAME		AI NVF	R VALUE	AI NVR STANDARD		
PART NUMBER		AINVR-VAL- <mark>C</mark> TB		AINVR-STD <mark>- C</mark> TB		
Storage (TB)	Total Capacity 🕒	6	12	24	32	48
OS Volume	Configuration			2 x M.2 SSD, RAID1		
US volume	Redundancy	RAID 5 - 4 x 3.5", hot-swappable		RAID 6 - Up to 8 x 3.5", hot swappable		
Network Interface		2x1 GbE RJ-45 ports (1000Base-T)		4x1 GbE RJ-45 ports (1000Base-T)		
Network Video	Recording Rate (1GbE)			Up to 900 Mbps		
Streaming Performance	Playback Rate			Up to 800 Mbps		
Form Factor		1U rack mount 2U rack mount				
Redundant Power Supply				Optional		

CAMERA & ANALYTICS SUPPORT

		AVIGILON ANALYTICS CAMERAS ¹		NON-ANALYTIC CAMERAS ¹		
MODEL	ANALYTICS KIT	APPEARANCE Search only ² Or	FACIAL RECOGNITION + Appearance search ²	CLASSIFIED OR OBJECT O DETECTION ONLY ³	CLASSIFIED R OBJECT DETECTION + APPEARANCE SEARCH ²	CLASSIFIED OBJECT DETECTION + OR APPEARANCE SEARCH ² + FACIAL RECOGNITION
AI NVR Standard + Performance Kit	AINVR-STD-PRK	200	100	25	25	23
AI NVR Standard	Built-In	200	100	12	12	11
AI NVR Value	Built-In	200	50	6	6	5

KEY FEATURES

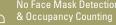
LEARN MORE













¹These performance figures are based on validation testing by Avigilon, using Avigilon Control Center[™] software version 7.6.4. Assumes appliance-wide average per camera rates of classified objects leaving the field of view:

- H5A cameras: one every second
- H4A cameras: one every two seconds

• Non-analytics cameras running Classified Object Detection: one every second Additional licenses may be required. For more information, contact Avigilon Sales.

²Requires H5A, H4A, or Classified Object Detection running on non-analytic cameras.

³For cameras at 2 MP and 30 images per second (ips).

Part number varies based on total storage capacity ().

HD VIDEO APPLIANCES

All-in-one solutions designed to reduce the cost and complexity of video security by simplifying deployment and maintenance.

SPECIFICATION	IS									
MODEL NAME		HD VIDEO APPLIANCE HD VIDEO APPLIANCE PRO								
PART NUMBER			VMA-AS3-8P C		١	VMA-AS3-16P (•		VMA-AS3-24P C	
	Total Capacity 🕒	2	4	8	6	9	12	12	18	24
Storage (TB)	Configuration	1 x 3.5" HDD		4 x 3.5" HDD						
	Redundancy	None		RA	RAID 5					
OS Drive		1 x SSD								
Max. Recording Rate		Up to 100 Mbps Up to 300 Mbps								
Local Monitor Output Support		2 HDMI Ports								
Embedded Network Switch		8 ports 16 ports			24 ports					
Requirements		ACC Enterprise license and Optional Analytics Kit								
Avigilon Appearance Search & Face Recognition Technology	Number of Avigilon Analytics-Enabled Cameras	50 Avigilon Appearance Search or 35 Avigilon Appearance Search + 15 Face Recognition ¹								



¹ Cameras with face recognition support also include Avigilon Appearance Search functionality.

-- 0

Part number varies based on total storage capacity ().

ES APPLIANCE

Designed to keep video analytics and storage at the edge of the network to help lower bandwidth requirements for monitoring remote sites and decrease your system's total cost of ownership.

 \square

SPECIFICATIONS	aviolon • chi i i i i i i i i i i i i i i i i i i
MODEL NAME	ES 8-PORT APPLIANCE
PART NUMBER	VMA-ENVR1-8P <mark>C</mark> A
Storage Capacity (TB) 🕞	4 8
Max. Recording Rate	130 Mbps
Appliance Analytics Support	Yes1
Form Factor	Small form factor, optional rack mount
Embedded Network PoE Switch	8 ports

LEARN MORE

¹ Requires ACC7-VAC optional licenses

Part number varies based on total storage capacity ().

ACC ES RUGGED APPLIANCE

A rugged and reliable solution for harsh environmental conditions, purpose-built to meet the challenges that are commonly faced in city security, critical infrastructure and temporary security applications.

SPECIFICATIONS



MODEL NAME	ACC ES RUGGE	D 8-PORT APPLIANCE			
PART NUMBER	VMA-RPA-RGD-8P2	VMA-RPA-RGD-8P4			
Storage Capacity (TB)	2	4			
Max. Recording Rate	13	30 Mbps			
Analytics Support	Yes'				
Form Factor	Ruggedized case with D	DIN rail mount option included			
Embedded Network PoE Switch		8 ports			
Warranty	5 уеа	ar warranty			

KEY FEATURES



¹ Analytics features are included by default with the addition of ACC camera licenses.

-- 0 -- 0 -- 0

AVIGILON VIDEO ARCHIVE

Cost-effective storage option that provides a path for expanding video archives incrementally over time, delivering exceptional reliability with near-zero downtime.

SPECIFICATIONS						
MODEL NAME	AVIGILON VIDEO ARCHIVE					
PART NUMBER	AVA-HED1- C TB ¹			AVA-EXP1- C TB ¹		
Storage Capacity (TB) 🕞	225	488	751	263	526	789
Form Factor	50					
Max. Number of NVRs Connected	4 per Head Unit when attached directly; 12 per Head Unit when using 2 network switches ²					
Redundancy	Erasure coding					
Connectivity	iSCSI					

LEARN MORE



¹ Head units house the controllers that connect either directly with up to 4 NVRs or indirectly with up to 12 NVRs using 2 network switches. Expansion units need to be installed in the same rack and connected to Head Units to expand the capacity up to 1.5PB.

-- 0

² 12 NVRs must be connected through 2x 10GbE SFP+ network switches to ensure redundancy. The switches are not sold by Avigilon and should be sourced by the customer. Each switch must support at least 12x Downlink ports (1 per NVR) and 4x Uplink ports.

Part number varies based on total storage capacity ().

REMOTE MONITORING WORKSTATIONS

An easy way to add high-resolution monitoring stations to existing systems. Select either a two- or four-monitor workstation, pre-loaded with ACC software.

SPECIFICATIONS		•	
MODEL NAME	2-MONITOR	4-MONITOR	
PART NUMBER	RM5-WKS-2MN	RM5-WKS-4MN	
Max. Resolution	8 M	Р (4К)	
Number of Supported Streams	72	144	
Form Factor	Small Fc	rm Factor	
Number of Supported Displays	2 x mDP/DP/HMDI	4 x mDP/DP/HMDI	
Storage for Exports	500) GB	

AVIGILON AI APPLIANCE

Enhance the security of your site by incorporating Avigilon Next-Generation Video Analytics on third-party and Avigilon's non-analytic cameras.

SPECIFICATIONS



--- 0 --- 0

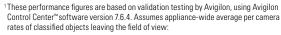
MODEL NAME	AI APPI	IANCE 2			
PART NUMBER	VMA-AIA2-CG1	VMA-AIA2-CG2			
Max. Number of Channels	25	50			
Number of Channels Included	10	30			
Form Factor	2U rack mount				
Local Monitor Output Support	No				
Embedded Network Switch	No				

CAMERA & ANALYTICS SUPPORT

 \bowtie

		NON-ANALYTIC CAMERAS ¹				
MODEL	CLASSIFIED OBJECT DETECTION ONLY ³	CLASSIFIED OBJECT DETECTION + 0 APPEARANCE SEARCH ²	CLASSIFIED OBJECT DETECTION + APPEARANCE SEARCH ² + FACIAL RECOGNITION			
Al Appliance 2 CG2	50	50	43			
Al Appliance 2 CG1	25	25	22			





- H5A cameras: one every second
- H4A cameras: one every two seconds

• Non-analytics cameras running Classified Object Detection: one every second Additional licenses may be required. For more information, contact Avigilon Sales.

³For cameras at 2 MP and 30 images per second (ips).

IP HORN SPEAKER

The IP Horn speaker provides bidirectional audio and integrates with Avigilon Control Center (ACC) video management software, equipping operators with superior situational awareness to address trespassing or deter intruders.

SPECIFICATIONS



-- 0 -- 0 -- 0

MODEL NAME	ACC ES RUGGED 8-PORT APPLIANCE	
PART NUMBER	ACC-SPEAKER	
Power Source	PoE/PoE+	
Power Consumption	13 W (Using PoE), 22 W (Using PoE+)	
Microphone	Electret condenser microphone	
Amplifier Rated Output	8 W (Using PoE), 15 W (Using PoE+)	
Sensitivity	121 dB (15 W, 1 ml (500 Hz - 2.5 kHz, peak level) 109 dB (8 W, 1 ml (500 Hz - 2.5 kHz, peak level) 110 dB (15 W, 1 ml (100 Hz - 10 kHz, pink noise) 107 dB (8 W, 1 ml (100 Hz - 10 kHz, pink noise)	
Frequency Response	315 Hz - 12.5 kHz	
Sampling Frequency	8 - 48 kHz	
Audio Compression Method	G.711u/a, G.722, L16 (8 - 48kHz)	
Environmental	IP66	
Warranty	5-year warranty	





((++)) ENTERPRISE-GRADE PRIVATE BROADBAND

Nitro by Motorola Solutions is the first fully-managed Citizens Broadband Radio Service (CBRS) platform that combines private broadband data with business-critical voice, delivering enterprise-grade private LTE that is easy-to-deploy and outperforms Wi-Fi. Nitro's integration with Avigilon video security cameras provides large, remote or dense sites with greater video coverage, reliable performance, and robust data security and privacy.^{*}



NITRO

Designed to be deployed like a Wi-Fi network, Citizens Broadband Radio Service Devices (CBSDs) are mounted in desired locations and connected to other network gear typically racked in a central location. Avigilon camera connectivity into a Nitro network requires a fixed, third-party OnGo device containing a Nitro SIM card to gain network access and bridge the camera's ethernet communication capability with the network's CBRS wireless protocol.

SYSTEM COMPONENTS

DEVICE IMAGE	DEVICE NAME	DEVICE TYPE	PART NUMBER	DESCRIPTION
	SLX 2000	CBSD (Access Point)	AAE20048ENA1AN	Indoor CBSD 3550-3700M 250mW Includes: CBSD with 64 active stream support, wall/ceiling mount hardware, integrated 8dBi antenna, copper ethernet or fiber backhaul, POE++ or 12V DC input, integrated GPS receiver, PTP license.
· · ·	SLX 4000	CBSD (Access Point)	AAE40048ENB2AN	Outdoor CBSD 3550-3700M 316mW. Includes: CBSD with 64 active stream support, pole/wall mount hardware (including adapter bands), copper ethernet backhaul, DC -40 to -57V, 10m DC power cable, GPS antenna for direct mount.
	SLN 1000	Two-Way Radio	HK2120A	Purpose-built CBRS radio, delivering highly reliable broadband push-to-talk. Featuring a built-in Wi-Fi hotspot, the SLN 1000 helps you get the most out of legacy radio equipment, while taking advantage of CBRS mobility and security.
	JUNIPER SRX 345 FIREWALL	Firewall/Router (two (2) required)	T8577A	All Nitro networks require a minimum of one (1) SRX 345 for connectivity to the Nitro Cloud Core. Connection will be through the customer-provided Internet connection. Redundant links and/or redundant configurations are supported, additional switching not included.
	HPE ProLiant DL20 Gen10 Server	OnPrem Edge Gateway	SQM01SUM0319A	Includes: Nitro On-Prem Edge Gateway hardware (HP DL 20 appliance), NA AC power cord, and software. If redundancy or expansion is required, order a quantity of two.
	uFalconSTG PTP Bundle	PTP Timing Source	DSBNDLMS12	Includes: uFalconSTG PTP, AC/DC Power Adapter, and a rack mounting shelf. All Nitro CBSDs require a timing source, either PTP or GPS. The uFalconSTG PTP provides PTP timing for up to 32 CBSDs, AC/DC power adapter and the rack mounting shelf items detailed below.
N/A	Expansion uFalconSTG PTP with AC/DC adapter	PTP Bundle	DSBNDLMSI21	Includes: PTP server with the AC/DC power adapter and is appropriate when a second co-located PTP server is required (i.e. expansion or redundancy).
N/A	EDGE TIMING MASTER	PTP Accessories	DSMFALCONST8SEGHOC	This is an expansion uFalconSTG PTP server that can be purchased to have redundancy in a network, if a network is being expanded beyond 32 CBSDs or if a spare PTP server is desired. The DSBNDLMSI2 bundle already includes a uFalconSTG PTP server.

*Nitro parts are sold by Motorola Solutions. To resell Nitro, an Avigilon Partner must apply to become a Motorola Solutions Partner: partnerapply.motorolasolutions.com

LEARN MORE







IIIII ♪ VIDEO MANAGEMENT SOFTWARE

Whether you're monitoring video from fixed cameras or your suite of body-worn cameras, our video management solutions provide the control and AI-enabled tools to help ensure critical events do not go unnoticed.

ACC 7 SOFTWARE

Powerful software doesn't have to be complicated. ACC software leverages AI technology to give you control over your video security and focus your attention on what matters most. Use it with Avigilon cameras and sensors and/or leverage existing assets by using it with third-party devices.



SPECIFICATIONS

Cameras/Server2475>300'Servers/Site11>100'Client Connections per Server210UnlimitedRule Triggers051UnlimitedAvigilon Presence Detector [®] Event TriggerNoYesSelf-Learning Video Analytics Event ConfigurationNoYesACM [®] Identity VerificationNoYesACM Remote Door Access GrantsNoYesFocus of Attention InterfaceNoYes					
Servers/Site 1 1 >100' Client Connections per Server 2 10 Ulnimited Rule Triggers 0 51 Ulnimited Avigilon Presence Detector [®] Event Trigger No 51 Unlimited Self-Learning Video Analytics Event Configuration No Yes 1 ACM [®] Identity Verification No Yes 1 ACM Remote Door Access Grants No Yes Yes	MODEL NAME	CORE	STANDARD	ENTERPRISE	
Client Connections per Server 2 10 Unlimited Rule Triggers 0 51 Unlimited Avigilon Presence Detector [®] Event Trigger No Yes Self-Learning Video Analytics Event Configuration No Yes ACM [®] Identity Verification No Yes ACM Identity Search No Yes ACM Remote Door Access Grants No Yes Focus of Attention Interface Yes Yes	Cameras/Server	24	75	>3001	
Rule Triggers 0 51 Unlimited Avigilon Presence Detector [™] Event Trigger No Yes Self-Learning Video Analytics Event Configuration No Yes ACM [™] Identity Verification No Yes ACM Identity Search No Yes ACM Remote Door Access Grants No Yes Focus of Attention Interface No Yes	Servers/Site	1	1	>1001	
Avigilon Presence Detector [™] Event Trigger No Yes Self-Learning Video Analytics Event Configuration No Yes ACM [™] Identity Verification No Yes ACM Identity Search No Yes ACM Remote Door Access Grants No Yes Focus of Attention Interface No Yes	Client Connections per Server	2	10	Unlimited	
Self-Learning Video Analytics Event Configuration No Yes ACM [®] Identity Verification No Yes ACM Identity Search No Yes ACM Remote Door Access Grants No Yes Focus of Attention Interface Yes Yes	Rule Triggers	0	51	Unlimited	
ACM [®] Identity Verification No Yes ACM Identity Search No Yes ACM Remote Door Access Grants No Yes Focus of Attention Interface No Yes	Avigilon Presence Detector™ Event Trigger	No	Ye	es	
ACM Identity Search No Yes ACM Remote Door Access Grants No Yes Focus of Attention Interface No Yes	Self-Learning Video Analytics Event Configuration	No	Ye	es	
ACM Remote Door Access Grants No Yes Focus of Attention Interface No Yes	ACM [™] Identity Verification	No	Ye	es	
Focus of Attention Interface No Yes	ACM Identity Search	No	Yes		
	ACM Remote Door Access Grants	No	Y	Yes	
Al Appliance Support No. Vas	Focus of Attention Interface	Ν	No	Yes	
	Al Appliance Support	Ν	No	Yes	
AI NVR Support Yes	AI NVR Support		Yes		
Avigilon Pro Camera Support No Yes	Avigilon Pro Camera Support	Ν	No	Yes	
Alarm Search No Yes	Alarm Search	Ν	No	Yes	
Alarm Notifications and Escalations Yes	Alarm Notifications and Escalations	Ν	No	Yes	
Avigilon Appearance Search Technology No Yes	Avigilon Appearance Search Technology	Ν	No	Yes	
Facial Recognition Support No Yes	Facial Recognition Support	Ν	No	Yes	
No Face Mask Detection No Yes	No Face Mask Detection	Ν	No	Yes	
License Plate Recognition and Event Search No Yes	License Plate Recognition and Event Search	Ν	No	Yes	
Multi-Camera Privacy-Blurred Export from Avigilon Appearance Search Results No Yes	Multi-Camera Privacy-Blurred Export from Avigilon Appearance Search Results	Ν	No	Yes	
Failover Connections and Redundant Recording No Yes	Failover Connections and Redundant Recording	Ν	No	Yes	
Active Directory Integration No Yes	Active Directory Integration	Ν	No	Yes	

LEARN MORE



¹ Avigilon has tested up to the number indicated, however no limits are imposed by licensing. Actual limits will depend on the hardware environment. ONVIF is a trademark of ONVIF, Inc.

ACC 7 SOFTWARE

STANDARD FEATURES

- Automatic device discovery
- Support for third-party ONVIF compliant cameras and encoders including dual streaming
- Support for H.265, H2.654, MPEG4, MJPEG and JPEG2000 codecs
- HDSM[™] and HDSM SmartCodec[™] technology support
- ACC Mobile application
- Video analytics overlays
- Light and dark user interface themes
- Unusual Motion and Activity Detection timeline filtering with Skip Play

• Intelligent Motion, thumbnail and event search

lun ≵

- Two-factor authentication and emergency privilege override
- Two-person authenticated recorded video viewing
- Avigilon Cloud Services web client
- FIPS 140-2 encryption
- Occupancy Counting analytics
- Social Distancing analytics
- Multi-camera export
- System & motion event email notifications

LEARN MORE



AVIGILON CLOUD SERVICES

The Avigilon Cloud Services (ACS) platform connects your ACC sites to the cloud and enables secure access to your system from anywhere using an internet browser. Operators can review live and recorded video as well as monitor the health of all cloud-connected ACC sites, including critical components such as cameras and servers.



SPECIFICATIONS

Centralized Access	Anywhere Access	Organizations with distributed locations can easily access their ACC sites securely from anywhere on a browser or mobile device.
	Easy Remote Access	Remotely monitor multiple locations and cameras to quickly detect, verify and act on events.
	Cloud Connectivity to ACC Sites	Connect ACC sites to the cloud to converge media access, system management, and integrations.
	Tools for everyday operation	Access live and recorded video, create and view bookmarks, manage PTZ controls, and export videos to a local drive.
	Enhanced Situational Awareness	Provides timely and proactive responses to analytic alarms, sent from ACC software as push notifications directly to the ACC Mobile 3 app.
Security	Firewall Traversal	Firewall traversal enables secure remote access with minimal or no firewall reconfiguration.
	Federated Authentication	Centralize administration of user identities and use corporate credentials to access ACC, ACM and ACS software.
	Seamless User Provisioning	Provisioning users is simple, as existing ACC group privileges are inherited for web client or mobile app viewing.
System Health Monitoring	Real-time Awareness	Confirm the operational status of your deployment to prioritize site maintenance activities and optimize uptime across all system components.
	Health Dashboard	Review a single health dashboard that rolls up the active status of all recorders and connected cameras.
	Remote Configuration Access	Access configuration details of recorders and cameras across all cloud-connected ACC sites.
	Remote Site Upgrades	Push software upgrades remotely to one or more ACC sites simultaneously, ensuring all of your sites are always on the latest versions of ACC.
Technical Specifications	Compatible ACC Platform	ACC 7.10 or later is required to connect ACC sites to Avigilon Cloud Services.
	Compatible ACC Mobile Platform	ACC Mobile 3 App is required to support remote access via a mobile device and to receive analytic alarms from ACC.

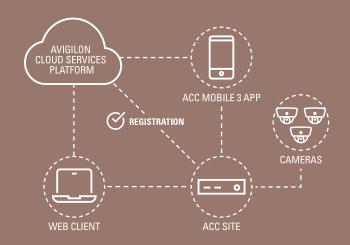
KEY FEATURES


The ACS platform enables a modern cloud-connected user experience, accessible without installation from a web browser. It lays the foundation for ACC customers to connect to the cloud and take advantage of capabilities and features that provide centralized access across distributed systems.

Our platform provides for the delivery of value-add services, helping to improve your up-time, and enhance productivity, while also strengthening your security. The ACS platform simplifies the management of physical security systems for customers with multi-site facilities and distributed security systems from anywhere.

LEARN MORE







For more information, visit motorolasolutions.com/en_us/video-security-access-control.html



MOTOROLA, MOTO, MOTOROLA SOLUTIONS and the Stylized M Logo are trademarks or registered trademarks of Motorola Trademark Holdings, LLC and are used under license. AVIGILON, the AVIGILON logo, AVIGILON CONTROL CENTER, ACC, ACCESS CONTROL MANAGER, ACM, LIGHTCATCHER, HDSM SmartCodec, AVIGILON APPEARANCE SEARCH, and AVIGILON PRESENCE DETECTOR are trademarks of Avigilon Corporation. Other names or logos mentioned herein may be the trademarks of their respective owners. Avigilon Corporation protects its innovations with patents issued in the United States of America and other jurisdictions worldwide (see avigilon.com/patents). Unless stated explicitly and in writing, no license is granted with respect to any copyright, industrial design, trademark, patent or other intellectual property rights of Avigilon Corporation or its licensors. © 2022, Motorola Solutions. All rights reserved. 02-2022 [JS01]